ID Infinity Drain



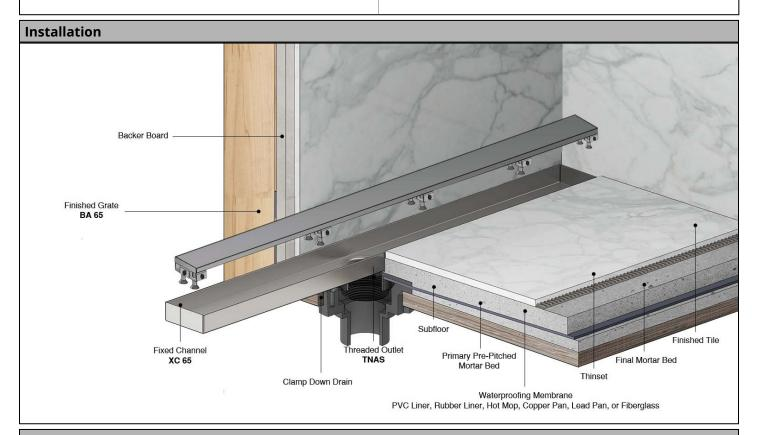
FXSG 65

Fixed Length Series

- FXSG 6524 24" Complete Kit
- FXSG 6532 32" Complete Kit
- FXSG 6536 36" Complete Kit
- FXSG 6542 42" Complete Kit
- FXSG 6548 48" Complete Kit
- FXSG 6560 60" Complete Kit

Features

- Pre-pitched channel with fixed lengths and fixed center outlets
- Indoor or outdoor use
- 16 gauge, 304L stainless steel channel
- 7 gauge 3/16", 304L stainless steel grate
- Works with 2" clamp down floor with 2" throat/strainer size (NOT included)
- Compatible with: PVC Liner, Rubber Liner (Chloraloy ®), Hot Mop, Lead Pan, Copper Pan, or Fiberglass
- Grate can be removed completely for cleaning
- Flow rate 9 gpm per outlet
 - $\mbox{\tt -}$ Flow rate measured at outlet only. Measurement does not account for water in channel or sheeting on shower floor.



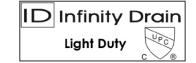
Care & Maintenance

FXSG 65 stainless steel linear drain top grates are made of 304L stainless steel. This material is non-porous, hygienic, rust-free and extremely durable. Bar Keepers Friend® and Soft Scrub® are commonly available products that can be used to protect and clean your Satin Stainless drain cover. For stains that have been left for an excessive amount of time, stronger cleaning agents such as Steel Brite® may be needed. For all finishes we recommend using mild soap and a soft cloth for cleaning. DO NOT use any abrasive cleaners, scrub pads or allow household cleaning agents, such as bleach, to sit on the drain cover for a long period of time. Stainless steel does not rust. External factors, such as contamination from other highly ferrous metals, built up road salt, sea salt, or chlorine may have caused "surface" rust which can be removed using Barkeepers Friend®, Soft Scrub®, or Steel Brite Cleaner. Always follow the directions on the bottle. Follow proper maintenance procedures to prevent excessive surface rust. In areas of frequent exposure to salt, chlorine, and other chemical compounds, maintenance of the stainless grates should be performed at least 2-3 times per year.

Infinity Drain

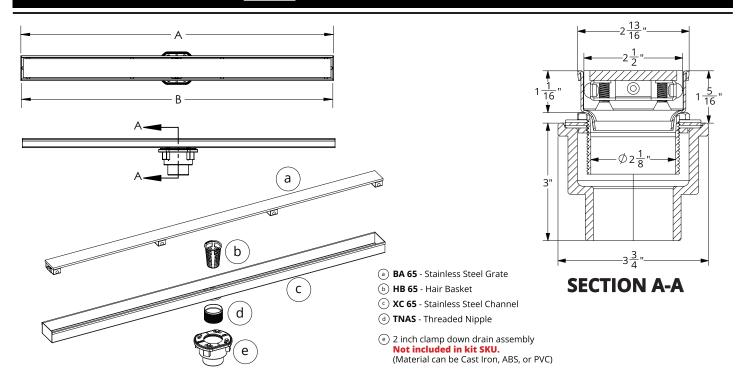
145 Dixon Avenue Amityville, NY 11701 Phone: 516.767.6786 Fax: 516.740.3066 www.Infinitydrain.com





NOTE: Installer must verify all rough-in dimensions prior to installation and consult local and national codes. Conformity and compliance to local and national codes are the responsibility of the installer.

O Infinity Drain



Model Number	Complete Kit Contents		A (Maximum Overall Length)	B (Maximum Grate Length)
FXSG 6524	1 - BA 6524 Grate 1 - XC 6524 Fixed Channel 1 - TNAS Threaded Nipple	1 - HMK-65-A: 1 HB 65 Hair Basket 1 AKEY Lift Out Key	24 1/8"	23 7/8"
FXSG 6532	1 - BA 6532 Grate 1 - XC 6532 Fixed Channel 1 - TNAS Threaded Nipple	1 - HMK-65-A: 1 HB 65 Hair Basket 1 AKEY Lift Out Key	32 1/8"	31 7/8"
FXSG 6536	1 - BA 6536 Grate 1 - XC 6536 Fixed Channel 1 - TNAS Threaded Nipple	1 - HMK-65-A: 1 HB 65 Hair Basket 1 AKEY Lift Out Key	36 1/8"	35 7/8"
FXSG 6542	1 - BA 6542 Grate 1 - XC 6542 Fixed Channel 1 - TNAS Threaded Nipple	1 - HMK-65-A: 1 HB 65 Hair Basket 1 AKEY Lift Out Key	42 1/8"	41 7/8"
FXSG 6548	1 - BA 6548 Grate 1 - XC 6548 Fixed Channel 1 - TNAS Threaded Nipple	1 - HMK-65-A: 1 HB 65 Hair Basket 1 AKEY Lift Out Key	48 1/8"	47 7/8"
FXSG 6560	1 - BA 6560 Grate 1 - XC 6560 Fixed Channel 1 - TNAS Threaded Nipple	1 - HMK-65-A: 1 HB 65 Hair Basket 1 AKEY Lift Out Key	60 1/8"	59 7/8"

Finishes □ Satin Stainless (SS) □ Polished Stainless (PS) □ Oil Rubbed Bronze (ORB) □ Satin Bronze (SB) □ Matte Black (BK)

Infinity Drain 145 Dixon Avenue Amityville, NY 11701 Phone: 516.767.6786 Fax: 516.740.3066 www.Infinitydrain.com





NOTE: Installer must verify all rough-in dimensions prior to installation and consult local and national codes. Conformity and compliance to local and national codes are the responsibility of the installer.

ID Infinity Drain

OPTIONAL COMPONENTS			
CDI 22 / CDA 22 / CDP 22	Clamp Down Drain Body Assembly in Cast Iron , or ABS , PVC with 2" Throat, 2" No Hub Outlet.		
TNAS - 2 / TNAS -3 / TNAS -4	2" Long Threaded Nipple, 3" Long Threaded Nipple 4" Long Threaded Nipple		
TNRN -S	Stainless Steel Extension Nipple		
TNRN-P	PVC Extension Nipple		
UCP 2	Universal 2" Clamping Plate		
UCP 42	Universal Reducing Plate (Adapts 4" or 3" existing throat size to 2")		
CDIT 22	Clamp Down Drain, Cast Iron , 2" Throat, 2" Threaded Outlet		
CDIC 22	Clamp Down Drain, Cast Iron , 2" Throat, 2" Inside Caulk Outlet		
CDIS 22	Clamp Down Drain, Cast Iron , Integral Trap 2" Throat, 2" Threaded Side Outlet		
CDIQ 42	Clamp Down Drain, Cast Iron , Side Outlet No Trap 4" Throat, 2" Outlet (For use with UCP 42)		

CUSTOM FIXED LENGTH SERIES DRAINS



NEW Next Day Custom

- Purchase orders and sign offs received by 10am ET will ship the following day
- Completed custom form must accompany purchase order
- Straight configuration and custom lengths up to 96"
- Grate Styles: Wedge Wire, Offset Slotted, Tile Insert Frame
- · Installation types: Fixed (FX)
- Custom outlet placement for multiple outlets
- Finishes: Satin Stainless, Polished Stainless, Oil Rubbed Bronze, Satin Bronze and Matte Black



CUSTOM

Standard Custom

- Purchase orders and sign offs received by 10am ET will ship within 15 business days
- Completed custom form must accompany purchase order
- Straight configuration and custom lengths up to 96"
- Any standard grate style options
- Installation types: Fixed (FX)
- · Custom outlet placement for multiple outlets
- Finishes: Satin Stainless, Polished Stainless, Oil Rubbed Bronze, Satin Bronze and Matte Black



Custom-Custom

- Specialty installation options (Sink drain, Elevator drain, Threshold drain, Vinyl Clamp drain, etc.)
- Any shape and configuration
- Any installation type
- Any outlet type
- · Any finish. Standard finishes and color match finish options available.



CUSTOM

CUSTOM

CLICK HERE - TO LEARN MORE ABOUT CUSTOM FABRICATION

For additional information regarding Custom Fabrication, Please contact Technical Support at info@infinitydrain.com

Infinity Drain 145 Dixon Avenue

145 Dixon Avenue Amityville, NY 11701 Phone: 516.767.6786 Fax: 516.740.3066 www.lnfinitydrain.com





NOTE: Installer must verify all rough-in dimensions prior to installation and consult local and national codes. Conformity and compliance to local and national codes are the responsibility of the installer.