# ID Infinity Drain

NOT Site Sizable®

Flow rate - 9 gpm per outlet

waste line to increase flow rates



# FCSSG 65

Flange with Schluter<sup>®</sup>-Kerdi Series • FCSSG 6542 - 42" Complete Kit

- FCSSG 6524 24" Complete Kit
- FCSSG 6532 32" Complete Kit
- FCSSG 6536 36" Complete Kit
- FCSSG 6548 48" Complete Kit
- FCSSG 6560 60" Complete Kit

Compatible with: liquid applied or fabric sheet membranes

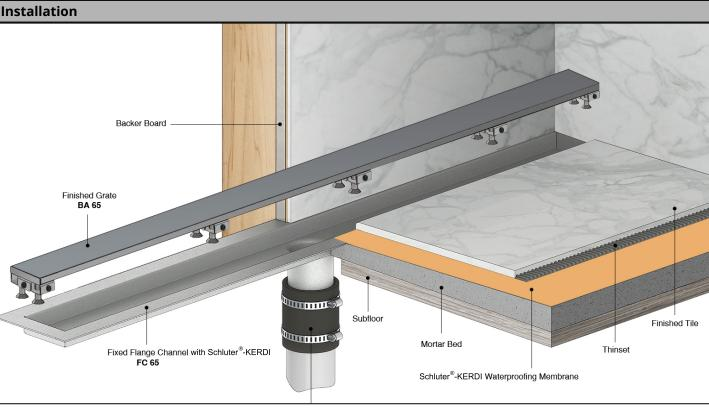
Flow rate measured at outlet only. Measurement does not

account for water in channel or sheeting on shower floor.

Additional outlets can be added and combined into a larger

## **Features**

- FCS series linear drains are compliant with Schluter®-Kerdi shower system warranty. Warranty back by Infinity Drain.
- Channel provided with factory applied Schluter<sup>®</sup>-KERDI
- Indoor or outdoor use
- 7 gauge 3/16", 304L stainless steel grate
- 16 gauge, 304L stainless steel channel
- Pre pitched channel

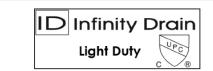


## **Care & Maintenance**

FCSSG 65 stainless steel linear drain top grates are made of 304L stainless steel. This material is non-porous, hygienic, rust-free and extremely durable. Bar Keepers Friend® and Soft Scrub® are commonly available products that can be used to protect and clean your Satin Stainless drain cover. For stains that have been left for an excessive amount of time, stronger cleaning agents such as Steel Brite® may be needed. For all finishes we recommend using mild soap and a soft cloth for cleaning. DO NOT use any abrasive cleaners, scrub pads or allow household cleaning agents, such as bleach, to sit on the drain cover for a long period of time. Stainless steel does not rust. External factors, such as contamination from other highly ferrous metals, built up road salt, sea salt, or chlorine may have caused "surface" rust which can be removed using Barkeepers Friend®, Soft Scrub®, or Steel Brite Cleaner. Always follow the directions on the bottle. Follow proper maintenance procedures to prevent excessive surface rust. In areas of frequent exposure to salt, chlorine, and other chemical compounds, maintenance of the stainless grates should be performed at least 2-3 times per year.

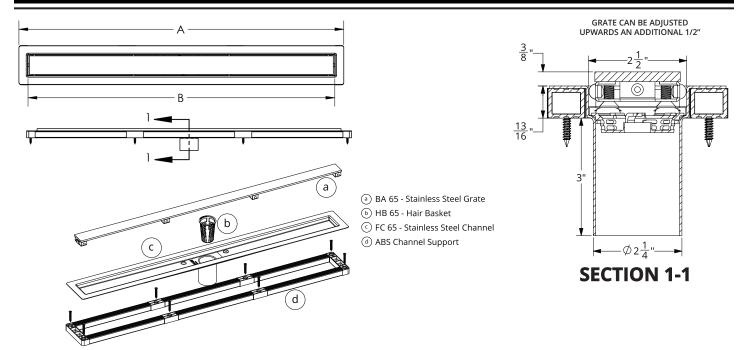
**Infinity Drain** 145 Dixon Avenue Amityville, NY 11701 Phone: 516.767.6786 Fax: 516.740.3066 www.infinitydrain.com



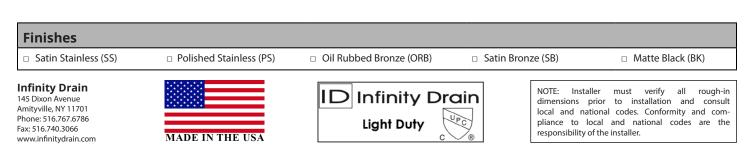


NOTE Installer must verify all rough-in dimensions prior to installation and consult local and national codes. Conformity and compliance to local and national codes are the responsibility of the installer.

# ID Infinity Drain



Model Number	Complete Kit Contents		A (Maximum Overall Length)	<b>B</b> (Maximum Grate Length)
FCSSG 6524	1 - BA 6524 Grate 1 - FC 6524 Fixed Flange Channel 1 - ABS Channel Support	1 - HMK-65-A: 1 HB 65 Hair Basket 1 AKEY Lift Out Key	26 1/8″	23 7/8″
FCSSG 6532	1 - BA 6532 Grate 1 - FC 6532 Fixed Flange Channel 1 - ABS Channel Support	1 - HMK-65-A: 1 HB 65 Hair Basket 1 AKEY Lift Out Key	34 1/8″	31 7/8"
FCSSG 6536	1 - BA 6536 Grate 1 - FC 6536 Fixed Flange Channel 1 - ABS Channel Support	1 - HMK-65-A: 1 HB 65 Hair Basket 1 AKEY Lift Out Key	38 1/8″	35 7/8"
FCSSG 6542	1 - BA 6542 Grate 1 - FC 6542 Fixed Flange Channel 1 - ABS Channel Support	1 - HMK-65-A: 1 HB 65 Hair Basket 1 AKEY Lift Out Key	44 1/8″	41 7/8"
FCSSG 6548	1 - BA 6548 Grate 1 - FC 6548 Fixed Flange Channel 1 - ABS Channel Support	1 - HMK-65-A: 1 HB 65 Hair Basket 1 AKEY Lift Out Key	50 1/8″	47 7/8″
FCSSG 6560	1 - BA 6560 Grate 1 - FC 6560 Fixed Flange Channel 1 - ABS Channel Support	1 - HMK-65-A: 1 HB 65 Hair Basket 1 AKEY Lift Out Key	62 1/8″	59 7/8″



Dimensions are subject to manufacturer's tolerance and change without notice. We can assume no responsibility for use of superceded or void data.

# ID Infinity Drain

## **CUSTOM FLANGE WITH SCHLUTER®-KERDI DRAINS**

If you can imagine it, we can manufacture it. Infinity Drain<sup>•</sup> offers a variety of customized drainage solutions to your exact specification. Customize length, outlets, configuration, styles, and finishes.



## NEW Next Day Custom

- Purchase orders and sign offs received by 10am ET will ship the following day
- Completed custom form must accompany purchase order
- Straight configuration and custom lengths up to 96"
- Grate Styles: Wedge Wire, Offset Slotted, Tile Insert Frame
- Installation types: Fixed Flange (FF), Flanged with Schluter\* Kerdi (FCS), and Double Waterproofing (FCB)
- Custom outlet placement for multiple outlets
- Finishes: Satin Stainless, Polished Stainless, Oil Rubbed Bronze, Satin Bronze and Matte Black



#### Standard Custom

- Purchase orders and sign offs received by 10am ET will ship within 15 business days
- Completed custom form must accompany purchase order
- Straight configuration and custom lengths up to 96"
- · Any standard grate style options
- Installation types: Fixed Flange (FF), Flanged with Schluter\* Kerdi (FCS), and Double Waterproofing (FCB)
- · Custom outlet placement for multiple outlets
- Finishes: Satin Stainless, Polished Stainless, Oil Rubbed Bronze, Satin Bronze and Matte Black



### Custom-Custom

- Specialty installation options (Sink drain, Elevator drain, Threshold drain, Vinyl Clamp drain, etc.)
- Any shape and configuration
- Any installation typeAny outlet type
  - Any finish Standard finishes a
- Any finish. Standard finishes and color match finish options available.

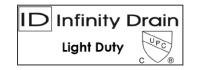
## **CLICK HERE - TO LEARN MORE ABOUT CUSTOM FABRICATION**

For additional information regarding Custom Fabrication, Please contact Technical Support at info@infinitydrain.com

#### **Infinity Drain**

145 Dixon Avenue Amityville, NY 11701 Phone: 516.767.6786 Fax: 516.740.3066 www.infinitydrain.com





NOTE: Installer must verify all rough-in dimensions prior to installation and consult local and national codes. Conformity and compliance to local and national codes are the responsibility of the installer.