TD 20 Series

Infinity Drain

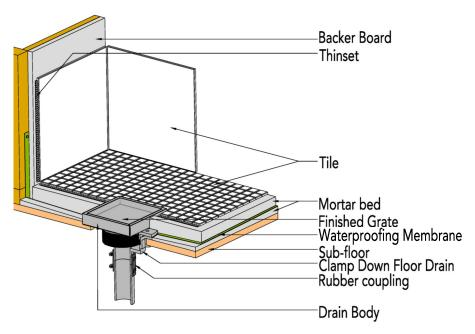
TD 20 Tile Drain Series

- 12 gauge 316 Stainless Steel Frame and Body
- 3/4" depth inside frame for material
- 1/4" drainage gap
- Indoor or outdoor use
- Commercial grade large drain body (Cast Iron, PVC or ABS) with 4" throat
- Grate can be removed completely for cleaning
- Requires traditional 4-way floor pitch
- Flow rate 9 GPM with 2" outlet
- Flow rate 21 GPM with 3" outlet

Satin Stainless Polished Stainless

Finishes:

Installation (TD) Center Drain



Infinity Drain

145 Dixon Avenue Amityville, NY 11701 Phone: 516.767.6786 Fax: 516.740.3066 www.InfinityDrain.com



INFINITY DRAIN USA - ASME A112.18.2



Complete Kits:

TD 20-21 SS Clamp Down Drain Cast Iron TD 20-21 PS Clamp Down Drain Cast Iron

TD 20-2A SS Clamp Down Drain ABS

TD 20-3A PS Clamp Down Drain ABS

TD 20-2P SS Clamp Down Drain PVC

TD 20-3P PS Clamp Down Drain PVC

Components:

T 20 A 8" x 8" Tile Drain Strainer

CDI 42 Clamp Down Drain Cast Iron CDI 43 Clamp Down Drain Cast Iron CDA 42 Clamp Down Drain ABS

CDA 43 Clamp Down Drain ABS

CDP 42 Clamp Down Drain PVC

CDP 43 Clamp Down Drain PVC

TKEY Lift Out Key

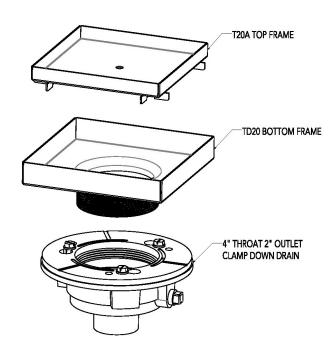
Optional Components:

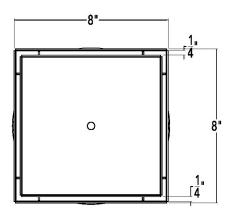
Universal 4" Clamping Plate

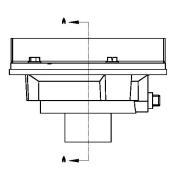
Note: Installer must verify all rough-in dimensions prior to installation and consult local and national codes. Conformity and compliance to local and national codes are the responsibility of the installer.

TD 20-2 Specifications









TD 20-21 8" x 8" Kit with Cast Iron Drain Body No Hub Outlet

(8" L x 8" W x 1 5/16" H) 1 - T 20 A Tile Drain Strainer

1 - CDI 42 Clamp Down Drain Cast Iron

TD 20-2A 8" x 8" Kit with ABS Drain Body No Hub Outlet

(8" L x 8" W x 1 5/16" H)

1 - T 20 A Tile Drain Strainer

1 - CDA 42 Clamp Down ABS

TD 20-2P 8" x 8" Kit with PVC Drain Body No Hub Outlet

(8" L x 8" W x 1 5/16" H) 1 - T 20 A Tile Drain Strainer

1 - PVC 42 Clamp Down ABS

Infinity Drain

145 Dixon Avenue Amityville, NY 11701 Phone: 516.767.6786 Fax: 516.740.3066 www.InfinityDrain.com



CANADA - CSA B 125.2 USA - ASME A112.18.2



DRAIN CAN BE ADJUSTED
UPWARD FOR AN ADDITIONAL
3/4" IN HEIGHT

73

1 15

1 15

1 8

8 8

SECTION A-A

Note: Installer must verify all rough-in dimensions prior to installation and consult local and national codes. Conformity and compliance to local and national codes are the responsibility of the installer.

Page 2 of 2