FXMN 65 Series

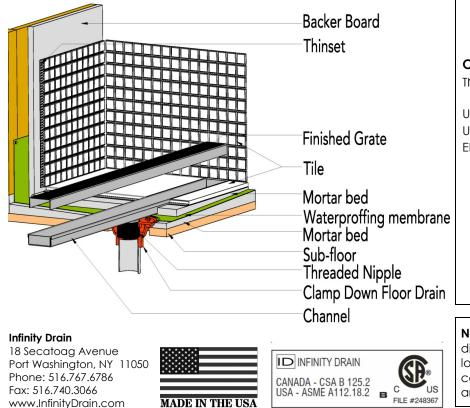
FXMN 65 | Fixed Length

- 14 gauge 304 Stainless Steel grate and channel
- Pre-pitched channel with "Fixed" lengths and "Fixed" center outlet
- Not site sizeable
- Indoor or outdoor use
- Works with 2" clamp down floor drain with 2" throat (strainer size) (not included)
- Uses Hot Mop, Lead Pan, PVC Vinyl Liner, Rubber Liner (Chloraloy™) Copper Pan or Fiberglass waterproofing
- Grate can be removed completely for cleaning
- Flow rate 9 GPM per outlet*
 *Flow rate measured at outlet only. Measurement does not account for water in channel or sheeting on shower floor.



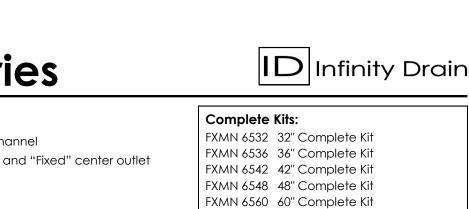
- ____ Rubbed Bronze
- ____ Matte White
- ____ Matte Black

Installation (FX) Fixed



Note: Installer must verify all rough-in dimensions prior to installation and consult local and national codes. Conformity and compliance to local and national codes are the responsibility of the installer.

Page 1 of 2



Components:

MA 6532 32" Stainless Steel Grate
MA 6536 36" Stainless Steel Grate
MA 6542 42" Stainless Steel Grate
MA 6548 48" Stainless Steel Grate
MA 6560 60" Stainless Steel Grate
XC 6532 32" Stainless Steel Fixed Channel
XC 6542 42" Stainless Steel Fixed Channel
XC 6548 48" Stainless Steel Fixed Channel
XC 6549 548
XC 6540 60" Stainless Steel Fixed Channel
XC 6540 549

Add Clamp Down Drain:

CDA 22	Clamp Down Drain ABS
CDI 22	Clamp Down Drain Cast Iron
CDP 22	Clamp Down Drain PVC



2" clamp down drain not included in kit

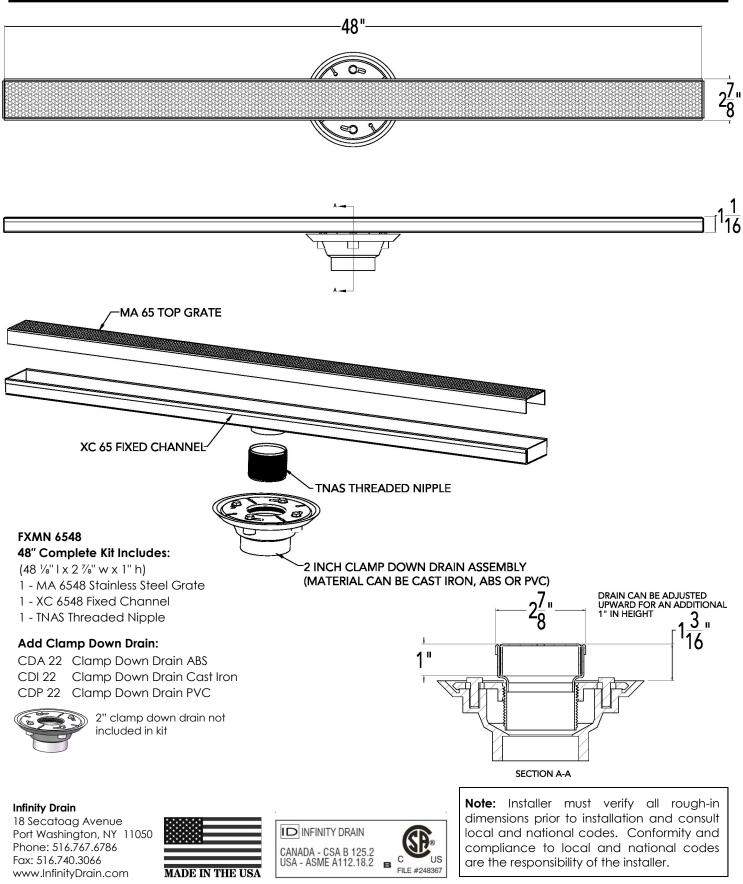
Optional Components:

TNRN	Stainless Steel Threaded Nipple
	(3" extension)

- UCP 2 Universal 2" Clamping Plate
- UCP 4 Universal 4" Clamping Plate
- ERB Eccentric Reducer Bushing 4"x2"

Dimension are subject to Manufacturers tolerance and change without notice. We can assume no responsibility for use of superseded or void data.

FXMN 6548 Specifications ID Infinity Drain



Page 2 of 2

Dimension are subject to Manufacturers tolerance and change without notice. We can assume no responsibility for use of superseded or void data.