FXED 65 Series

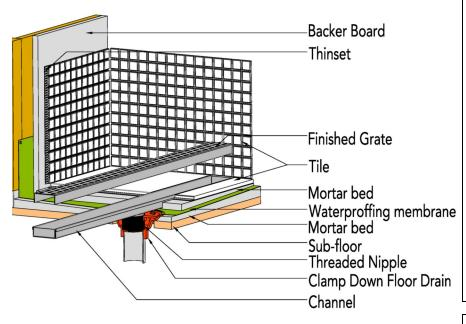
ID Infinity Drain

FXED 65 | Fixed Length

- 16 gauge 304 Stainless Steel grate and channel
- Pre-pitched channel with "Fixed" lengths and "Fixed" center outlet
- Not site sizeable
- Indoor or outdoor use
- Works with 2" clamp down floor drain with 2" throat (strainer size) (not included)
- Uses Hot Mop, Lead Pan, PVC Vinyl Liner, Rubber Liner (Chloraloy™)
 Copper Pan or Fiberglass waterproofing
- Grate can be removed completely for cleaning
- Flow rate 9 GPM per outlet*
 *Flow rate measured at outlet only. Measurement does not account for water in channel or sheeting on shower floor.

Finishes: Satin Stainless Polished Stainless Lifetime Oil Rubbed Bronze

Installation (FX) Fixed



Infinity Drain

18 Secatoag Avenue Port Washington, NY 11050 Phone: 516.767.6786 Fax: 516.740.3066 www.InfinityDrain.com



ID INFINITY DRAIN

CANADA - CSA B 125.2
USA - ASME A112.18.2



Complete Kits:

FXED 6532 32" Complete Kit FXED 6536 36" Complete Kit FXED 6542 42" Complete Kit FXED 6548 48" Complete Kit FXED 6560 60" Complete Kit

EA 6532 32" Stainless Steel Grate

Components:

EA 6536 36" Stainless Steel Grate
EA 6542 42" Stainless Steel Grate
EA 6548 48" Stainless Steel Grate
EA 6560 60" Stainless Steel Grate
XC 6532 32" Stainless Steel Fixed Channel
XC 6536 36" Stainless Steel Fixed Channel
XC 6542 42" Stainless Steel Fixed Channel
XC 6548 48" Stainless Steel Fixed Channel
XC 6560 60" Stainless Steel Fixed Channel
TNAS Stainless Steel Threaded Nipple

Add Clamp Down Drain:

CDA 22 Clamp Down Drain ABS
CDI 22 Clamp Down Drain Cast Iron
CDP 22 Clamp Down Drain PVC



TNRN

2" clamp down drain not included in kit

Stainless Steel Threaded Nipple

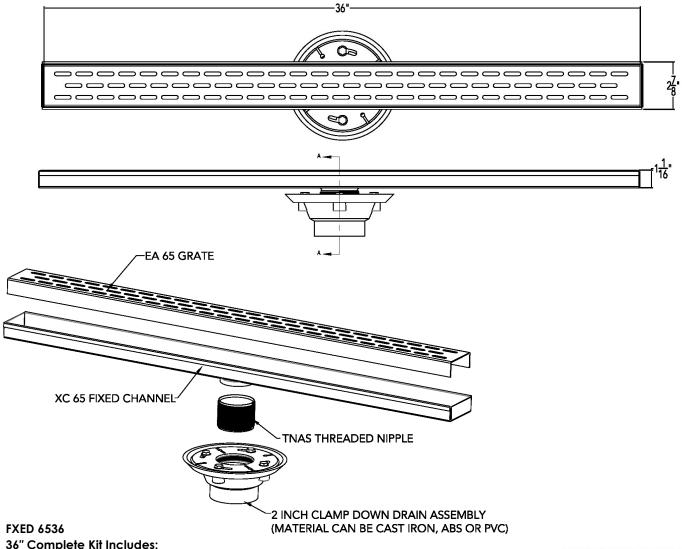
Optional Components:

(3" extension)
UCP 2 Universal 2" Clamping Plate
UCP 4 Universal 4" Clamping Plate
ERB Eccentric Reducer Bushing 4"x2"

Note: Installer must verify all rough-in dimensions prior to installation and consult local and national codes. Conformity and compliance to local and national codes are the responsibility of the installer.

FXED 6536 Specifications





36" Complete Kit Includes:

 $(36 \%" 1 \times 2 \%" w \times 1" h)$

1 - EA 6536 Stainless Steel Grate

- 1 XC 6536 Fixed Channel
- 1 TNAS Threaded Nipple

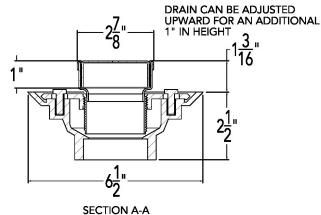
Add Clamp Down Drain:

CDA 22 Clamp Down Drain ABS CDI 22 Clamp Down Drain Cast Iron

CDP 22 Clamp Down Drain PVC



2" clamp down drain not included in kit



Infinity Drain

18 Secatoag Avenue Port Washington, NY 11050 Phone: 516.767.6786 Fax: 516.740.3066 www.InfinityDrain.com



INFINITY DRAIN USA - ASME A112.18.2



Note: Installer must verify all rough-in dimensions prior to installation and consult local and national codes. Conformity and compliance to local and national codes are the responsibility of the installer.

Page 2 of 2