FTMN 25 Series

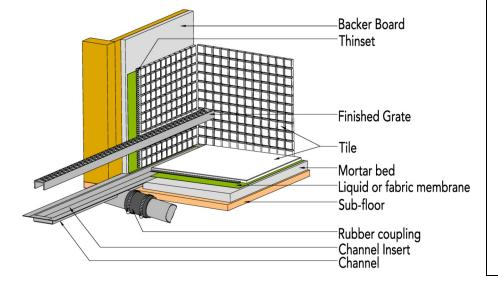
Infinity Drain

FTMN 25 | Fixed Length

- 14 gauge 304 Stainless Steel grate
- 16 gauge 304 Stainless Steel channel
- Pre-pitched channel with "Fixed" lengths and "Fixed" center side "tunnel" outlet location
- Not site sizeable
- Indoor or outdoor use
- Bonded "Flange" installation for flush against the wall
- Allows waste line to connect horizontally to save floor height and waste line relocation
- Lowest height for curbless installations
- Uses Liquid and Fabric Sheet Membrane waterproofing
- Grate can be removed completely for cleaning
- Flow rate 9 GPM per outlet* *Flow rate measured at outlet only. Measurement does not account for water in channel or sheeting on shower floor.

Finishes: Satin Stainless Polished Stainless Lifetime Oil Rubbed Bronze Matte White Matte Black

Installation (FT) Flange Tunnel



Infinity Drain

18 Secatoag Avenue Port Washington, NY 11050 Phone: 516.767.6786 Fax: 516.740.3066 www.InfinityDrain.com



INFINITY DRAIN USA - ASME A112.18.2



Complete Kits:

FTMN 2532 32" Complete Kit FTMN 2536 36" Complete Kit FTMN 2542 42" Complete Kit FTMN 2548 48" Complete Kit FTMN 2560 60" Complete Kit

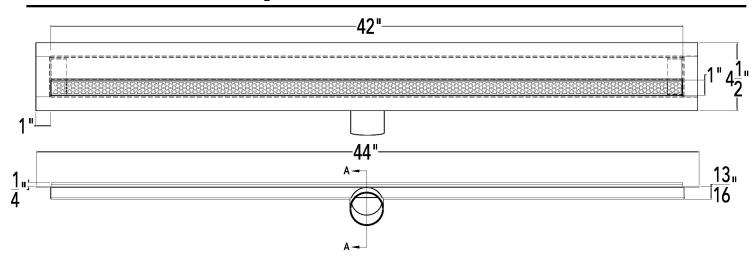
Components:

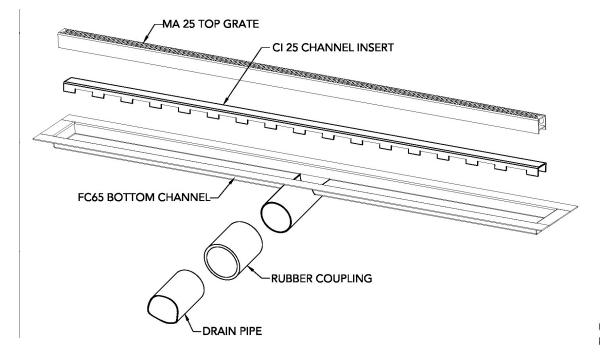
MA 2532 32" Stainless Steel Grate MA 2536 36" Stainless Steel Grate MA 2542 42" Stainless Steel Grate MA 2548 48" Stainless Steel Grate MA 2560 60" Stainless Steel Grate OC 6532 32" Fixed Flange Channel OC 6536 36" Fixed Flange Channel OC 6542 42" Fixed Flange Channel OC 6548 48" Fixed Flange Channel OC 6560 60" Fixed Flange Channel Cl 2532 32" Channel Insert CI 2536 36" Channel Insert Cl 2542 42" Channel Insert CI 2548 48" Channel Insert Cl 2560 60" Channel Insert

Note: Installer must verify all rough-in dimensions prior to installation and consult local and national codes. Conformity and compliance to local and national codes are the responsibility of the installer.

FTMN 2542 Specifications







(SCREWS CAN BE ADJUSTED FOR UP TO $\frac{1}{2}$ " ADDITIONAL HEIGHT)

FTMN 2542 42" Complete Kit Includes:

(441/8" | x 4 1/2" w x 1 3/16" h)

- 1 MA 2542 Grate
- 1 OC 6542 Fixed Flange Channel
- 1 CI 2542 Channel Insert

2/8 SECTION A-A

Infinity Drain

18 Secatoag Avenue Port Washington, NY 11050 Phone: 516.767.6786 Fax: 516.740.3066 www.InfinityDrain.com



INFINITY DRAIN
CANADA - CSA B 125.2
USA - ASME A112.18.2



Note: Installer must verify all rough-in dimensions prior to installation and consult local and national codes. Conformity and compliance to local and national codes

Page 2 of 2