S-AS 99 Series

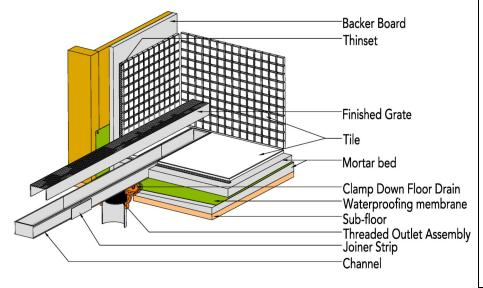
ID Infinity Drain

S-AS 99 | Site Sizeable

- Modify length and locate outlet on-site
- Indoor or outdoor use
- 316 Wedge Wire stainless steel grate
- Stainless Steel channel
- Works with 3" clamp down floor drain with 4" throat (strainer size)
- Uses Hot Mop, Lead Pan, PVC Vinyl Liner, Rubber Liner (Chloraloy™) Copper Pan or Fiberglass waterproofing
- Grate can be removed completely for cleaning
- Flow rate 21 GPM per outlet*
 *Flow rate measured at outlet only. Measurement does not account for water in channel or sheeting on shower floor.



Installation (S) Site Sizable



Infinity Drain

18 Secatoag Avenue Port Washington, NY 11050 Phone: 516.767.6786 Fax: 516.740.3066 www.InfinityDrain.com



INFINITY DRAIN
CANADA - CSA B 125.2
USA - ASME A112.18.2



Complete Kits:

S-AS 9936 36" Complete Kit S-AS 9948 48" Complete Kit S-AS 9960 60" Complete Kit S-AS 9972 72" Complete Kit S-AS 9996 96" Complete Kit

Longer lengths for indoor or outdoor installations.

Components:

SA 6536 36" Stainless Steel Grate SA 6548 48" Stainless Steel Grate SA 6560 60" Stainless Steel Grate SC 6548 48" Stainless Open Ended Channel SC 6596 96" Stainless Open Ended Channel LC 6528 28" Stainless Closed Ended Channel LC 6540 40" Stainless Closed Ended Channel LC 6552 52" Stainless Closed Ended Channel LC 6564 64" Stainless Closed Ended Channel LC 6588 88" Stainless Closed Ended Channel IF 99 8" Stainless Steel Outlet Section GJS 65 Stainless Steel Joiner Strip TNAS Threaded Nipple Sikaflex 1a Construction Sealant CDI 43 Cast Iron Drain Body

Additional Clamp Down Drains:

CDA 43 Clamp Down Drain ABS
CDP 43 Clamp Down Drain PVC
CDIT 43 Clamp Down Drain Cast Iron
CDIC 43 Clamp Down Drain Cast Iron
*Cast Iron Standard

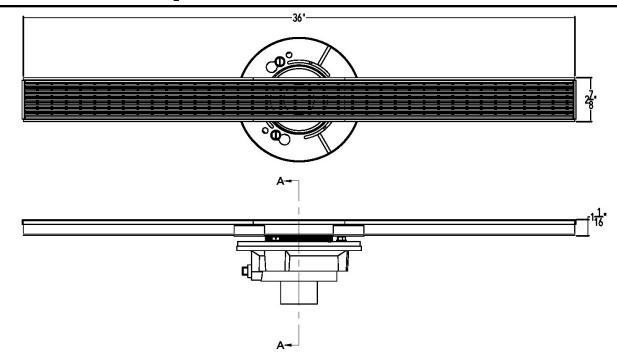
Optional Components:

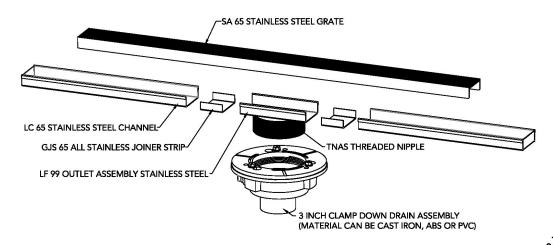
SLA 65 Stainless Steel 90° Angle Joiner UCP 4 Universal 4" Clamping Plate SE 65 Stainless Steel End Section

Note: Installer must verify all rough-in dimensions prior to installation and consult local and national codes. Conformity and compliance to local and national codes are the responsibility of the installer.

S-AS 9936 Specifications







AS 9936

36" Complete Kit Includes:

(361/8" | x 2 7/8" w x 1" h)

- 1 SA 6536 Stainless Steel Grate
- 1 LC 6528 Stainless Steel Channel
- 1 LF 99 8" Outlet Section Stainless Steel
- 2 GJS 65 All Stainless Joiner Strip
- 1 Sikaflex 1a Construction Sealant
- 1- CDI 43 Cast Iron Drain Body

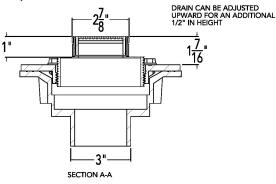
Infinity Drain

18 Secatoag Avenue Port Washington, NY 11050 Phone: 516.767.6786 Fax: 516.740.3066 www.InfinityDrain.com



ID INFINITY DRAIN CANADA - CSA B 125.2 USA - ASME A112.18.2





Note: Installer must verify all rough-in dimensions prior to installation and consult local and national codes. Conformity and compliance to local and national codes are the responsibility of the installer.

Page 2 of 2