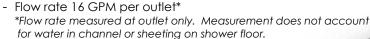

S-AG 65 Series

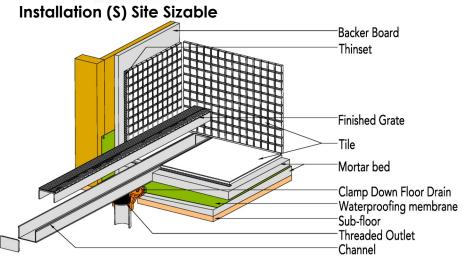
ID Infinity Drain

S-AG 65 | Site Sizeable

- Modify length and locate outlet on-site
- Indoor or outdoor use
- 316 Wedge Wire stainless steel grate
- PVC channel
- Works with 2" clamp down floor drain with 2" throat (strainer size) (not included)
- Uses Hot Mop, Lead Pan, PVC Vinyl Liner, Rubber Liner (Chloraloy™)
 Copper Pan or Fiberglass waterproofing
- Grate can be removed completely for cleaning







Infinity Drain

18 Secatoag Avenue Port Washington, NY 11050 Phone: 516.767.6786 Fax: 516.740.3066 www.InfinityDrain.com



CANADA - CSA B 125.2 USA - ASME A112.18.2



Complete Kits:

S-AG 6536 36" Complete Kit S-AG 6548 48" Complete Kit S-AG 6560 60" Complete Kit S-AG 6596 96" Complete Kit

Longer lengths for indoor or outdoor installations.

Components:

A 6536 36" Stainless Steel Grate
A 6548 48" Stainless Steel Grate
A 6560 60" Stainless Steel Grate
G 6536 36" PVC Channel
G 6548 48" PVC Channel
G 6560 60" PVC Channel
G 6596 96" PVC Channel
G 65108 108" PVC Channel
E 65 PVC Stop End
S 50 PVC Threaded Outlet

Add Clamp Down Drain:

CDA 22 Clamp Down Drain ABS
CDI 22 Clamp Down Drain Cast Iron
CDP 22 Clamp Down Drain PVC



2" clamp down drain not included in kit

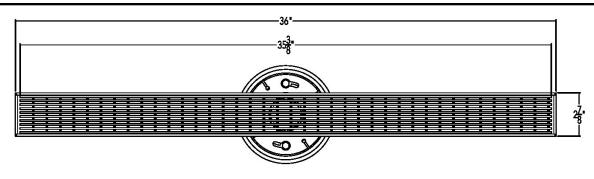
Optional Components:

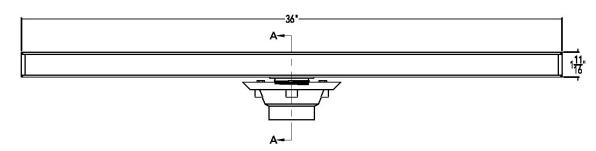
F 65 PVC Non-Threaded Outlet
GJC 65 PVC Straight Joiner Strip
GAM 65 PVC 90° Angle Joiner
TNRN-P PVC Threaded Nipple, (extends 2%" to the \$ 50 PVC Threaded Outlet)
UCP 2 Universal 2" Clamping Plate
UCP 4 Universal 4" Clamping Plate
ERB Eccentric Reducer Bushing 4"x2"

Note: Installer must verify all rough-in dimensions prior to installation and consult local and national codes. Conformity and compliance to local and national codes are the responsibility of the installer.

S-AG 6536 Specifications



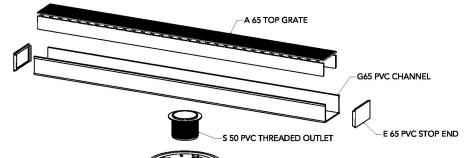




2 INCH CLAMP DOWN DRAIN ASSEMBLY

(MATERIAL CAN BE CAST IRON, ABS OR PVC)

NOT INCLUDED IN KIT SKU



AG 6536 36" Complete Kit Includes:

 $(36 \%" 1 \times 2 \%" w \times 1 \%" h)$

1 - A 6536 Stainless Steel Grate

1 - G 6536 PVC Channel

2 - E 65 End Section

1 - S50 Treaded Outlet

Add Clamp Down Drain:

CDA 22 Clamp Down Drain ABS

CDI 22 Clamp Down Drain Cast Iron

CDP 22 Clamp Down Drain PVC



2" clamp down drain not included in kit

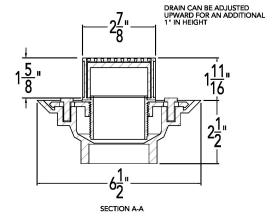
Infinity Drain

18 Secatoag Avenue Port Washington, NY 11050 Phone: 516.767.6786 Fax: 516.740.3066 www.InfinityDrain.com



CANADA - CSA B 125.2 USA - ASME A112.18.2





Note: Installer must verify all rough-in dimensions prior to installation and consult local and national codes. Conformity and compliance to local and national codes are the responsibility of the installer.

Page 2 of 2