ID Infinity Drain

.



S-TIF 65 Series SITE SIZABLE PVC SUBMITTAL

- S-TIF 6540 40" Complete Kit
- S-TIF 6548 48" Complete Kit
- S-TIF 6560 60" Complete Kit
- S-TIF 6580 80" Complete Kit
- S-TIF 6596 96" Complete Kit

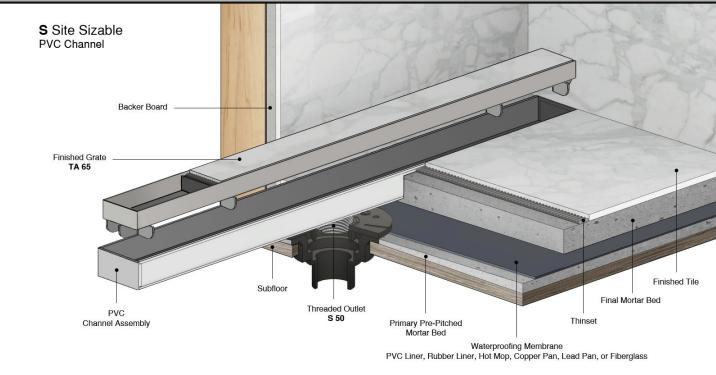
Features

- Modify length and outlet location on site
- Indoor or outdoor use
- PVC Channel
- 12 gauge, 304L stainless steel Tile Insert Frame
- Works with 2" clamp down floor with 2" throat/strainer size (not included)

NOT INTENDED for installation across a barrier-free threshold

- Compatible with: PVC Liner, Rubber Liner (Chloraloy ®), Hot Mop, Lead Pan, Copper Pan, or Fiberglass
- Flow rate 9 gpm per outlet
 - Flow rate measured at outlet only. Measurement does not account for water in channel or sheeting on shower floor.
 - Additional outlets can be added and combined into a larger waste line to increase flow rates

Installation




Care & Maintenance

S-TIF 65 stainless steel linear drain top grates are made of 304L stainless steel. This material is non-porous, hygienic, rust-free and extremely durable. Bar Keepers Friend® and Soft Scrub® are commonly available products that can be used to protect and clean your Satin Stainless drain cover. For stains that have been left for an excessive amount of time, stronger cleaning agents such as Compound 302® may be needed. For Polished Stainless and Oil Rubbed Bronze we recommend a mild soap and a soft cloth for cleaning. DO NOT use any abrasive cleaners, scrub pads or allow household cleaning agents, such as bleach, to sit on the drain cover for a long period of time. Stainless steel does not rust. External factors, such as contamination from other highly ferrous metals, built up road salt, sea salt, or chlorine may have caused "surface" rust which can be removed using Barkeepers Friend®, Soft Scrub® with Bleach, or Compound 302®. Always follow the directions on the bottle. Follow proper maintenance procedures to prevent excessive surface rust. In areas of frequent exposure to salt, chlorine, and other chemical compounds, maintenance of the stainless grates should be performed at least 2-3 times per year.

Infinity Drain 145 Dixon Avnue Amityville, NY 11701 Phone: 516.767.6786 Fax: 516.740.3066 www.Infinitydrain.com





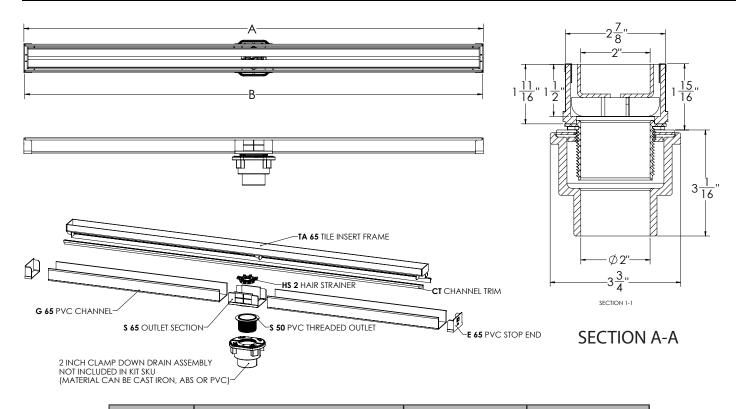
NOTE: Installer must verify all rough-in dimensions prior to installation and consult local and national codes. Conformity and compliance to local and national codes are the responsibility of the installer.

ID Infinity Drain

S-TIF 6540

S-TIF 6548

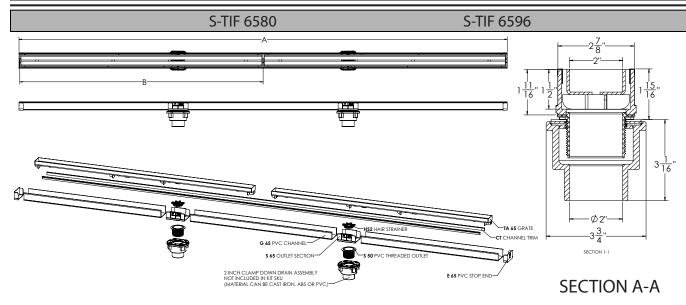
S-TIF 6560



Model Number	Complete Kit Contents	A (Maximum Overall Length)	B (Maximum Grate Length)
S-TIF 6540	 TA 6540 Tile Insert Frame G 6540 PVC Channel E 65 PVC Stop End S 50 PVC Threaded Outlet HS 2 2" Hair Strainer CT 40 Channel Trim AKEY Lift Out Key 	40"	39 7/8"
S-TIF 6548	 TA 6548 Tile Insert Frame G 6548 PVC Channel E 65 PVC Stop End S 50 PVC Threaded Outlet HS 2 2" Hair Strainer CT 48 Channel Trim AKEY Lift Out Key 	48″	47 7/8"
S-TIF 6560	 TA 6560 Tile Insert Frame G 6560 PVC Channel E 65 PVC Stop End S 50 PVC Threaded Outlet HS 2 2" Hair Strainer CT 60 Channel Trim AKEY Lift Out Key 	60"	59 7/8"

Finishes				
Satin Stainless		Polished Stainless	Matte Black	
Infinity Drain 145 Dixon Avnue Amityville, NY 11701 Phone: 516.767.6786 Fax: 516.740.3066 www.Infinitydrain.com	MADE IN THE USA	ID Infinity Drain Light Duty	NOTE: Installer must verify all rough-in dimensions prior to installation and consult local and national codes. Conformity and compliance to local and national codes are the responsibility of the installer.	

O Infinity Drain



Model Number	Complete Kit Contents	A (Maximum Overall Length)	C (Minimum Height Above Waterproofing) * All heights can be adjusted upwards an additional 1-1/4"
S-TIF 6580	2 - TA 6540 Tile Insert Frame 1 - G 6580 PVC Channel 2 - E 65 PVC Stop End 2 - S 50 PVC Threaded Outlet 2 - HS 2 2" Hair Strainer 2 - CT 80 Channel Trim 1 - AKEY Lift Out Key	80"	With CDI 22: 1-15/16" With CDA 22: 1-15/16" With CDP 22: 1-15/16"
S-TIF 6596	2 - TA 6548 Stainless Steel Grate 1 - G 6596 PVC Channel 2 - E 65 PVC Stop End 2 - S 50 PVC Threaded Outlet 2 - HS 2 2" Hair Strainer 2 - CT 96 Channel Trim 1 - AKEY Lift Out Key	96"	With CDI 22: 1-15/16" With CDA 22: 1-15/16" With CDP 22: 1-15/16"

Optional Components			Available components for longer lengths				
F 65	PVC Non-Threaded Outlet		TA 6540	40" Tile Insert Frame	E 65	PVC Stop End	
GJC 65	PVC Straight Joiner Strip		TA 6548	48" Tile Insert Frame	S 50	PVC Threaded Nipple	
GAM 65	PVC 90° Angle Joiner		TA 6560	60" Tile Insert Frame			
TNRN-P	PVC Threaded Extension Nipple				CT 36	36" Channel Trim	
UCP 2	Universal 2" Clamping Plate		G 6536	36" PVC Channel	CT 48	48" Channel Trim	
UCP 4	Universal 4" Clamping Plate		G 6548	48" PVC Channel	CT 60	60" Channel Trim	
UCP 42	Universal Reducing Plate		G 6560	60" PVC Channel	CT 96	96" Channel Trim	
	(Adapts 4" or 3" existing throat size to 2")		G 6596 96" PVC Channel	NOTE: For indoor applications and outdoor application where exposure to users without footwear is possible			
Add Clam	Add Clamp Down Drain			80" PVC Channel	Channel trim (96" or drains v	Channel trim (CT) is not recommended on drains over 96" or drains with configurations that include turns.	
CDA 22			G 65108	108" PVC Channel	drains that fal	The installation of channel trim on site sizable linear drains that fall within the outlined conditions listed are at the judgement of the installer, independent of	
CDI 22					Infinity Drain,		
CDP 22	Clamp Down Drain PVC						
Infinity Drain 145 Dixon Avnu Amityville, NY 1 Phone: 516.767 Fax: 516.740.30 www.Infinitydra	Je 1701	nfinity Light Duty		dimensions pr ocal and natio	er must verify all rough-in ior to installation and consult nal codes. Conformity and com- al and national codes are the f the installer.		

FM017-08-19



Dimensions are subject to manufacturers tolerance and change without notice. We can assume no responsibility for use of superceded or void data.