
ID Infinity Drain



S-AS 99 Series

SITE SIZABLE STAINLESS STEEL

- S-AS 9936 36" Complete Kit
- S-AS 9948 48" Complete Kit
- S-AS 9960 60" Complete Kit
- S-AS 9972 72" Complete Kit
- S-AS 9996 96" Complete Kit

Features

- Modify length and outlet location on site
- Indoor or outdoor use
- Stainless steel channel
- 12 gauge, 316L stainless steel Wedge Wire grate
- Works with 3" clamp down floor with 4" throat/strainer size (included)
- Compatible with: PVC Liner, Rubber Liner (Chloraloy ®), Hot Mop, Lead Pan, Copper Pan, or Fiberglass
- Flow rate 21 gpm per outlet
 - Flow rate measured at outlet only. Measurement does not account for water in channel or sheeting on shower floor.
 - Additional outlets can be added and combined into a larger waste line to increase flow rates

Installation S Site Sizable Stainless Steel Channel Backer Board **Finished Grate SA 65** Finished Tile Final Mortar Bed Subfloor Stainless Steel High Flow Primary Pre-Pitched Thinset Channel Assembly Mortar Bed Waterproofing Membrane PVC Liner, Rubber Liner, Hot Mop, Copper Pan, Lead Pan, or Fiberglass

Care & Maintenance

S-AS 99 stainless steel linear drain top grates are made of 316L stainless steel. This material is non-porous, hygienic, rust-free and extremely durable. Bar Keepers Friend® and Soft Scrub® are commonly available products that can be used to protect and clean your Satin Stainless drain cover. For stains that have been left for an excessive amount of time, stronger cleaning agents such as Compound 302® may be needed. For Polished Stainless and Oil Rubbed Bronze we recommend a mild soap and a soft cloth for cleaning. DO NOT use any abrasive cleaners, scrub pads or allow household cleaning agents, such as bleach, to sit on the drain cover for a long period of time. Stainless steel does not rust. External factors, such as contamination from other highly ferrous metals, built up road salt, sea salt, or chlorine may have caused "surface" rust which can be removed using Barkeepers Friend®, Soft Scrub® with Bleach, or Compound 302®. Always follow the directions on the bottle. Follow proper maintenance procedures to prevent excessive surface rust. In areas of frequent exposure to salt, chlorine, and other chemical compounds, maintenance of the stainless grates should be performed at least 2-3 times per year.

Infinity Drain

145 Dixon Avenue Amityville, NY 11701 Phone: 516.767.6786 Fax: 516.740.3066 www.Infinity Drain.com

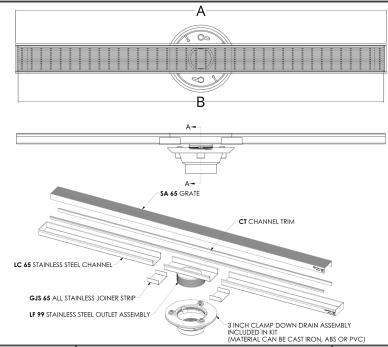


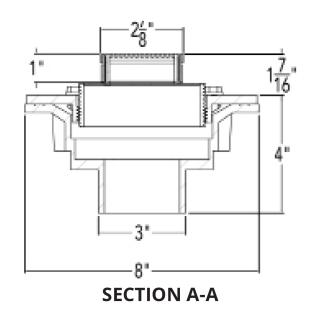


NOTE: Installer must verify all rough-in dimensions prior to installation and consult local and national codes. Conformity and compliance to local and national codes are the responsibility of the installer.

ID Infinity Drain

S-AS 9936 S-AS 9948 S-AS 9960





Model Number	Complete Kit Contents	A Maximum Overall Length	B Maximum Grate Length	C (Minimum Height Above Waterproofing) * All heights can be adjusted upwards an additional 1-1/4"
S-AS 9936-I S-AS 9936-A S-AS 9936-P	1 - SA 6536 Stainless Steel Grate 1 - LC 6528 Stainless Steel Channel 1 - LF 99 8" Outlet Section Stainless Steel 2 - GJS 65 Stainless Steel Joiner Strip 1 - TNAS Threaded Nipple 1 - ZSIKA Sikaflex 1a Sealant 2 - CT 36 Channel Trim 1 - AKEY Lift Out Key 1 - 3" Clamp Down Drain (CDI 43/CDA 43/CDP 43)	36″	35 7/8″	With CDI 43: 1-7/16" With CDA 43: 1-7/16" With CDP 43: 1-3/16"
S-AS 9948-I S-AS 9948-A S-AS 9948-P	1 - SA 6548 Stainless Steel Grate 1 - LC 6540 Stainless Steel Channel 1 - LF 99 8" Outlet Section Stainless Steel 2 - GJS 65 Stainless Steel Joiner Strip 1 - TNAS Threaded Nipple 1 - ZSIKA Sikaflex 1a Sealant 2 - CT 48 Channel Trim 1 - AKEY Lift Out Key 1 - 3" Clamp Down Drain (CDI 43/CDA 43/CDP 43)	48"	47 7/8"	With CDI 43: 1-7/16" With CDA 43: 1-7/16" With CDP 43: 1-7/16"
S-AS 9960-I S-AS 9960-A S-AS 9960-P	1 - SA 6560 Stainless Steel Grate 1 - LC 6552 Stainless Steel Channel 1 - LF 99 8" Outlet Section Stainless Steel 2 - GJS 65 Stainless Steel Joiner Strip 1 - TNAS Threaded Nipple 1 - ZSIKA Sikaflex 1a Sealant 2 - CT 60 Channel Trim 1 - AKEY Lift Out Key 1 - 3" Clamp Down Drain (CDI 43/CDA 43/CDP 43)	60"	59 7/8″	With CDI 43: 1-7/16" With CDA 43: 1-7/16" With CDP 43: 1-7/16"

Finishes

□ Satin Stainless (SS) □ Polished Stainless (PS)

Satin Bronze (SB)

Infinity Drain

145 Dixon Avenue Amityville, NY 11701 Phone: 516.767.6786 Fax: 516.740.3066 www.lnfinity Drain.com

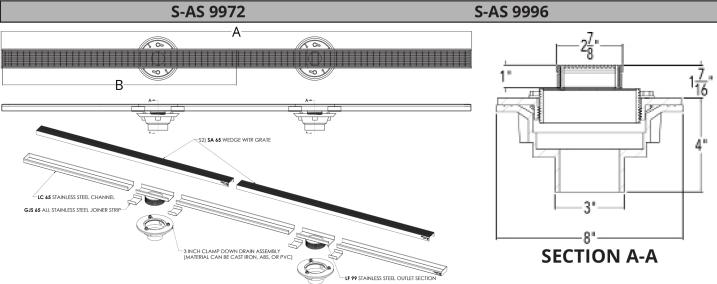






NOTE: Installer must verify all rough-in dimensions prior to installation and consult local and national codes. Conformity and compliance to local and national codes are the responsibility of the installer.

O Infinity Drain



Model Number	Complete Kit Contents	A Maximum Overall Length	B Maximum Grate Length	C (Minimum Height Above Waterproofing) * All heights can be adjusted upwards an additional 1-1/4"
S-AS 9960-I S-AS 9960-A S-AS 9960-P	2 - SA 6536 Stainless Steel Grate 1 - LC 6564 Stainless Steel Channel 2 - LF 99 8" Outlet Section Stainless Steel 4 - GJS 65 Stainless Steel Joiner Strip 2 - TNAS Threaded Nipple 1- ZSIKA Sikaflex 1a Sealant 2 - CT 72 Channel Trim 1 - AKEY Lift Out Key 2 - 3" Clamp Down Drain (CDI 43/CDA 43/CDP 43)	72"	35 7/8" (x 2)	With CDI 43: 1-7/16" With CDA 43: 1-7/16" With CDP 43: 1-7/16"
S-AS 9960-I S-AS 9960-A S-AS 9960-P	2 - SA 6548 Stainless Steel Grate 1 - LC 6588 Stainless Steel Channel 2 - LF 99 8" Outlet Section Stainless Steel 4 - GJS 65 Stainless Steel Joiner Strip 2 - TNAS Threaded Nipple 1- ZSIKA Sikaflex 1a Sealant 2 - CT 96 Channel Trim 1 - AKEY Lift Out Key 1 - 3" Clamp Down Drain (CDI 43/CDA 43/CDP 43)	96"	47 7/8" (x 2)	With CDI 43: 1-7/16" With CDA 43: 1-7/16" With CDP 43: 1-7/16"

Finishes

Satin Stainless (SS) □ Polished Stainless (PS) □ Satin Bronze (SB)

SA 6536

SA 6548

SA 6560

SC 6548

SC 6596

LC 6528

LC 6540

LC 6552

LC 6564

LC 6588

Optional Components				
UCP 4 TNRN-4	Universal 4" Clamping Plate 4" Cast Iron Extension Nipple			
Add Clamp Down Drain				
CDA 42	Clamp Down Drain ABS			
CDI 42	Clamp Down Drain Cast Iron			
CDP 42	Clamp Down Drain PVC			
CDA 43	Clamp Down Drain ABS			
CDI 43	Clamp Down Drain Cast Iron			
CDP 43	Clamp Down Drain PVC			

Add Clamp Down Drain				
CDA	42	Clamp Down Drain ABS		
CDI -	42	Clamp Down Drain Cast Iron		
CDP	42	Clamp Down Drain PVC		
CDA	43	Clamp Down Drain ABS		
CDI -	43	Clamp Down Drain Cast Iron		
CDP	43	Clamp Down Drain PVC		

Infinity Drain 145 Dixon Avenue Amityville, NY 11701 Phone: 516.767.6786 Fax: 516.740.3066 www.Infinity Drain.com MADE IN THE USA

ID INFINITY DRAIN CANADA - CSA B 125.2

USA - ASME A112.18.2



Available components for longer lengths

SE 65

GJS 65

SLA 65

LF 99

CT 36

CT 48

CT 60

CT 72

CT 96

36" Wedge Wire Grate

48" Wedge Wire Grate

60" Wedge Wire Grate

48" Stainless Open Ended Channel

96" Stainless Open Ended Channel

28" Stainless Closed Channel

40" Stainless Closed Channel

52" Stainless Closed Channel

64" Stainless Closed Channel

88" Stainless Closed Channel

NOTE: Installer must verify all rough-in dimensions prior to installation and consult local and national codes. Conformity and compliance to local and national codes are the responsibility of the installer.

2" Stainless Steel End Section

Stainless Steel 90° Angle Joiner

8" Stainless Steel Outlet Section

Stainless Steel Joiner Strip

36" Channel Trim

48" Channel Trim

60" Channel Trim

72" Channel Trim

96" Channel Trim

FM016-08-17