# L 5-2 Specifications

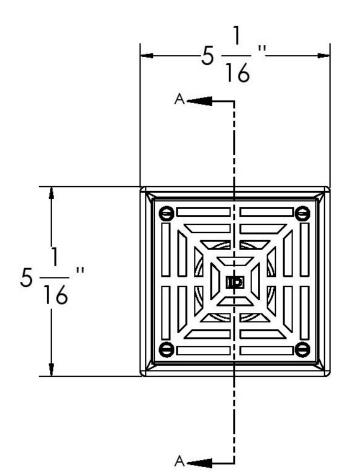
# ID Infinity Drain

## L5 | Center Drain Strainer

- 16 Gauge 304 Stainless Steel Frame with ABS Body
- Indoor or outdoor use
- Overall Size: 5 <sup>1</sup>/16" square
- Works with 2" Bonded Flange Drain Body
- Grate can be removed completely for cleaning
- Flow rate 9 GPM per outlet\*
  \*Flow rate measured at outlet only. Measurement does not account for water in channel or sheeting on shower floor.

#### Finishes:

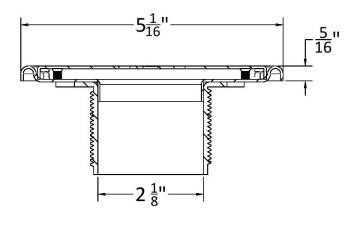
- \_\_\_\_\_ Satin Stainless (SS)
- \_\_\_\_\_ Polished Stainless (PS)
- \_\_\_\_ Lifetime Oil Rubbed



### Components:

L5-2	SS	Strainer Only
L5-2	PS	Strainer Only
L5-2		Strainer Only



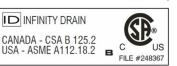


**SECTION A-A** 

#### Infinity Drain

18 Secatoag Avenue Port Washington, NY 11050 Phone: 516.767.6786 Fax: 516.740.3066 www.InfinityDrain.com





**Note:** Installer must verify all rough-in dimensions prior to installation and consult local and national codes. Conformity and compliance to local and national codes are the responsibility of the installer.

Page 1 of 2

Dimension are subject to Manufacturers tolerance and change without notice. We can assume no responsibility for use of superseded or void data.