### FTED 25 Series

# ID Infinity Drain

### FTED 25 | Fixed Length

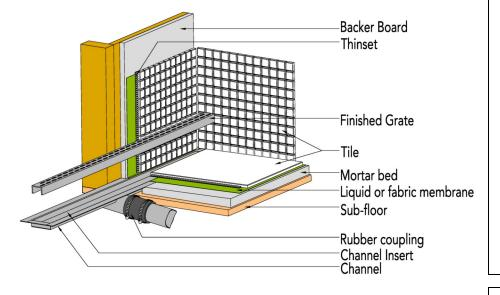
- 16 gauge 304 Stainless Steel grate and channel
- Pre-pitched channel with "Fixed" lengths and "Fixed" center side "tunnel" outlet location
- Not site sizeable
- Indoor or outdoor use
- Bonded "Flange" installation for flush against the wall
- Allows waste line to connect horizontally to save floor height and waste line relocation
- Lowest height for curbless installations
- Uses Liquid and Fabric Sheet Membrane waterproofing
- Grate can be removed completely for cleaning

for water in channel or sheeting on shower floor.

- Flow rate 9 GPM per outlet\*
\*Flow rate measured at outlet only. Measurement does not account



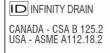
### Installation (FT) Flange Tunnel



#### **Infinity Drain**

18 Secatoag Avenue Port Washington, NY 11050 Phone: 516.767.6786 Fax: 516.740.3066 www.InfinityDrain.com







### Complete Kits:

FTED 2532 32" Complete Kit FTED 2536 36" Complete Kit FTED 2542 42" Complete Kit FTED 2548 48" Complete Kit FTED 2560 60" Complete Kit

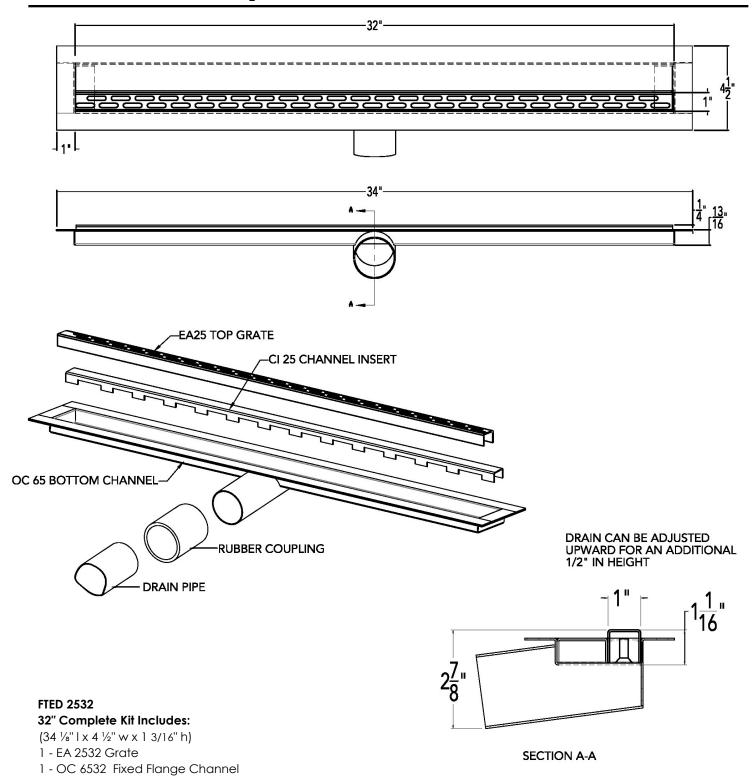
### Components:

EA 2532 32" Stainless Steel Grate
EA 2536 36" Stainless Steel Grate
EA 2542 42" Stainless Steel Grate
EA 2548 48" Stainless Steel Grate
EA 2560 60" Stainless Steel Grate
OC 6532 32" Fixed Flange Channel
OC 6536 36" Fixed Flange Channel
OC 6542 42" Fixed Flange Channel
OC 6548 48" Fixed Flange Channel
OC 6560 60" Fixed Flange Channel
CI 2532 32" Channel Insert
CI 2542 42" Channel Insert
CI 2548 48" Channel Insert
CI 2560 60" Channel Insert

**Note:** Installer must verify all rough-in dimensions prior to installation and consult local and national codes. Conformity and compliance to local and national codes are the responsibility of the installer.

### FTED 2532 Specifications





**Infinity Drain** 

18 Secatoag Avenue Port Washington, NY 11050 Phone: 516.767.6786 Fax: 516.740.3066 www.InfinityDrain.com

1 - CI 2532 Channel Insert



ID INFINITY DRAIN

CANADA - CSA B 125.2

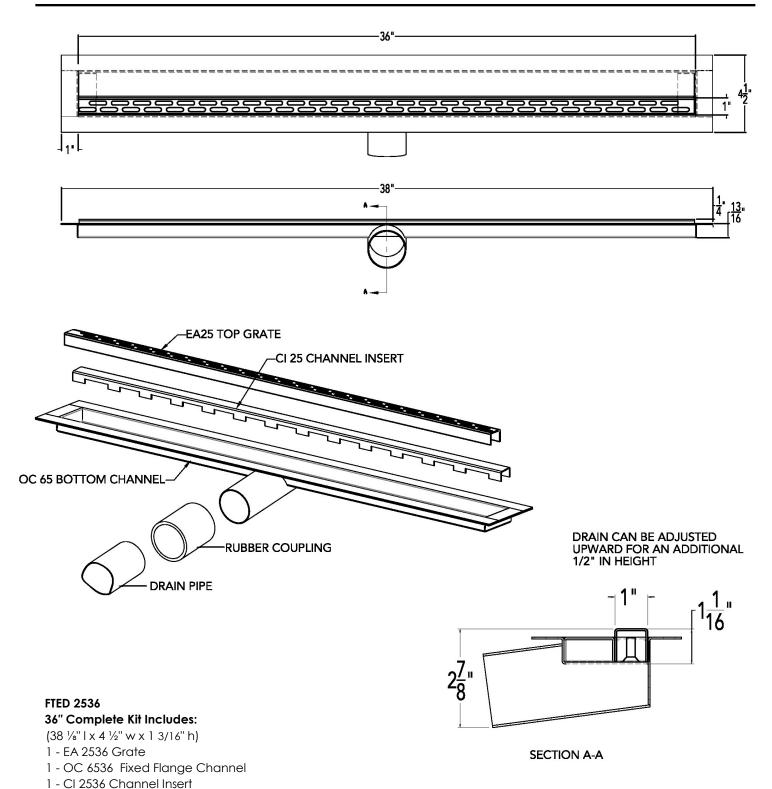
USA - ASME A112.18.2



**Note:** Installer must verify all rough-in dimensions prior to installation and consult local and national codes. Conformity and compliance to local and national codes are the responsibility of the installer.

# FTED 2536 Specifications





#### **Infinity Drain**

18 Secatoag Avenue Port Washington, NY 11050 Phone: 516.767.6786 Fax: 516.740.3066 www.InfinityDrain.com



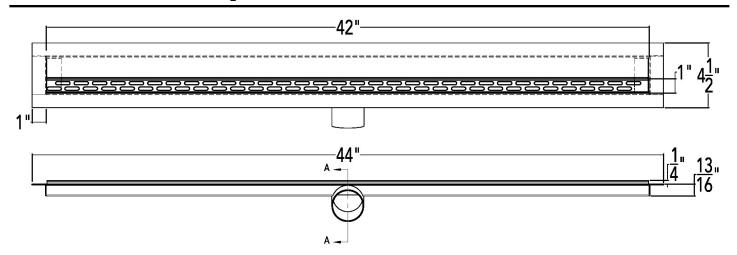
INFINITY DRAIN
CANADA - CSA B 125.2
USA - ASME A112.18.2

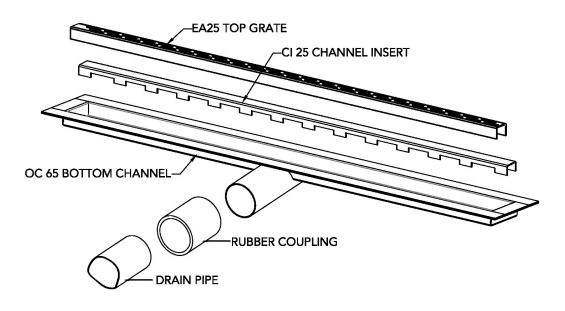


**Note:** Installer must verify all rough-in dimensions prior to installation and consult local and national codes. Conformity and compliance to local and national codes are the responsibility of the installer.

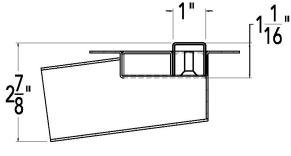
# FTED 2542 Specifications







DRAIN CAN BE ADJUSTED UPWARD FOR AN ADDITIONAL 1/2" IN HEIGHT



SECTION A-A

### **FTED 2542**

### 42" Complete Kit Includes:

 $(44\frac{1}{8}" \mid x \mid 4\frac{1}{2}" \mid w \mid x \mid 1 \mid 3/16" \mid h)$ 

- 1 EA 2542 Grate
- 1 OC 6542 Fixed Flange Channel
- 1 Cl 2542 Channel Insert

#### **Infinity Drain**

18 Secatoag Avenue Port Washington, NY 11050 Phone: 516.767.6786 Fax: 516.740.3066 www.InfinityDrain.com



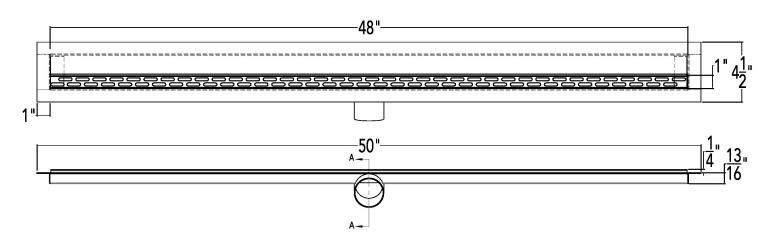
INFINITY DRAIN
CANADA - CSA B 125.2
USA - ASME A112.18.2

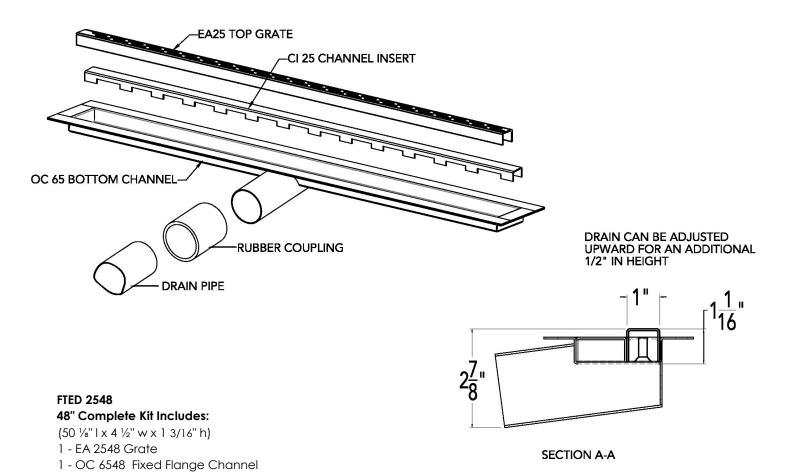


**Note:** Installer must verify all rough-in dimensions prior to installation and consult local and national codes. Conformity and compliance to local and national codes are the responsibility of the installer.

# FTED 2548 Specifications







#### **Infinity Drain**

18 Secatoag Avenue Port Washington, NY 11050 Phone: 516.767.6786 Fax: 516.740.3066 www.InfinityDrain.com

1 - CI 2548 Channel Insert



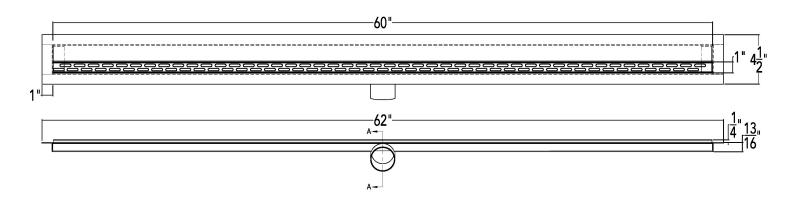
ID INFINITY DRAIN CANADA - CSA B 125.2 USA - ASME A112.18.2

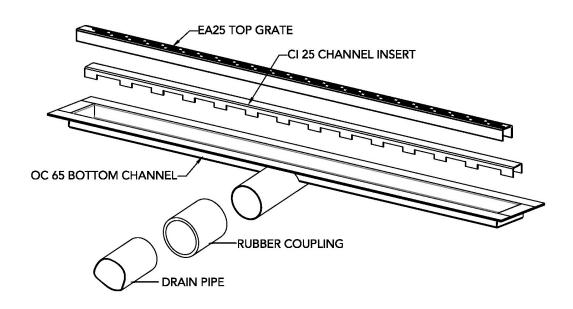


**Note:** Installer must verify all rough-in dimensions prior to installation and consult local and national codes. Conformity and compliance to local and national codes are the responsibility of the installer.

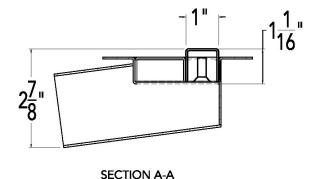
### FTED 2560 Specifications







DRAIN CAN BE ADJUSTED UPWARD FOR AN ADDITIONAL 1/2" IN HEIGHT



#### FTED 2560

#### 60" Complete Kit Includes:

(62 1/8" | x 4 1/2" w x 1 3/16" h)

- 1 EA 2560 Grate
- 1 OC 6560 Fixed Flange Channel
- 1 Cl 2560 Channel Insert

### **Infinity Drain**

18 Secatoag Avenue Port Washington, NY 11050 Phone: 516.767.6786 Fax: 516.740.3066 www.InfinityDrain.com



ID INFINITY DRAIN CANADA - CSA B 125.2 USA - ASME A112.18.2



**Note:** Installer must verify all rough-in dimensions prior to installation and consult local and national codes. Conformity and compliance to local and national codes are the responsibility of the installer.