ID Infinity Drain



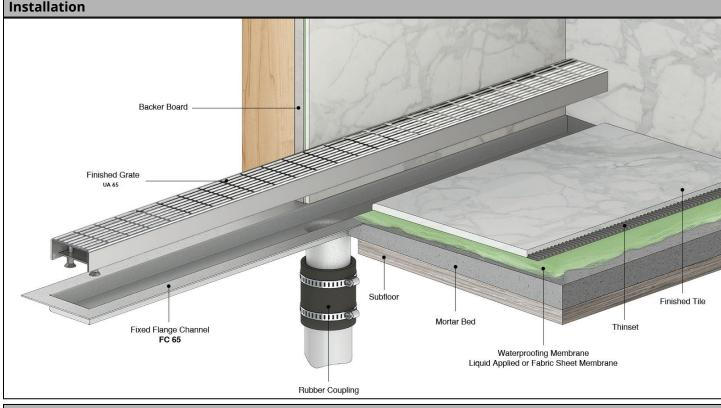
FFIG 65 Series Fixed Flange

- FFIG 6524 24" Complete Kit
- FFIG 6532 32" Complete Kit
- FFIG 6536 36" Complete Kit
- FFIG 6542 42" Complete Kit
- FFIG 6548 48" Complete Kit
- FFIG 6560 60" Complete Kit

Features

- Fixed flange with centered outlet location
- Indoor or outdoor use
- 16 gauge, 304L stainless steel grate and channel
- Pre pitched channel
- Grate can be removed for cleaning
- NOT Site Sizable[™]

- Compatible with: liquid applied or fabric sheet membranes
- Flow rate 9 gpm per outlet
 - Flow rate measured at outlet only. Measurement does not account for water in channel or sheeting on shower floor.
 - Additional outlets can be added and combined into a larger waste line to increase flow rates



Care & Maintenance

FFIG 65 stainless steel linear drain top grates are made of 304L stainless steel. This material is non-porous, hygienic, rust-free and extremely durable. Bar Keepers Friend® and Soft Scrub® are commonly available products that can be used to protect and clean your Satin Stainless drain cover. For stains that have been left for an excessive amount of time, stronger cleaning agents such as Steel Brite® may be needed. For Polished Stainless and other finishes we recommend a mild soap and a soft cloth for cleaning. DO NOT use any abrasive cleaners, scrub pads or allow household cleaning agents, such as bleach, to sit on the drain cover for a long period of time. Stainless steel does not rust. External factors, such as contamination from other highly ferrous metals, built up road salt, sea salt, or chlorine may have caused "surface" rust which can be removed using Barkeepers Friend®, Soft Scrub® with Bleach, or Steel Brite® . Always follow the directions on the bottle. Follow proper maintenance procedures to prevent excessive surface rust. In areas of frequent exposure to salt, chlorine, and other chemical compounds, maintenance of the stainless grates should be performed at least 2-3 times per year.

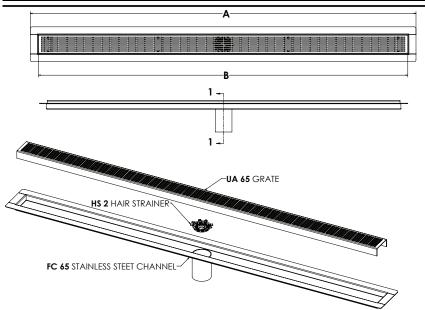
Infinity Drain 145 Dixon Avnue Amityville, NY 11701 Phone: 516.767.6786 Fax: 516.740.3066

www.Infinity Drain.com

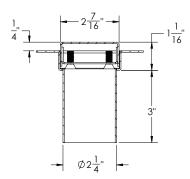


NOTE: Installer must verify all rough-in dimensions prior to installation and consult local and national codes. Conformity and compliance to local and national codes are the responsibility of the installer.

D Infinity Drain



Grate can be adjusted upwards an additional 1/2"



SECTION 1-1

Model Number	Complete Kit Contents	A (Maximum Overall Length)	B (Maximum Grate Length)
FFIG 6524	1 - UA 6524 Grate 1 - FC 6524 Fixed Flange Channel 1 - HS 2 Hair Strainer 1 - AKEY Lift Out Key	26 1/8"	23 7/8"
FFIG 6532	1 - UA 6532 Grate 1 - FC 6532 Fixed Flange Channel 1 - HS 2 Hair Strainer 1 - AKEY Lift Out Key	34 1/8"	31 7/8"
FFIG 6536	1 - UA 6536 Grate 1 - FC 6536 Fixed Flange Channel 1 - HS 2 Hair Strainer 1 - AKEY Lift Out Key	38 1/8"	35 7/8"
FFIG 6542	1 - UA 6542 Grate 1 - FC 6542 Fixed Flange Channel 1 - HS 2 Hair Strainer 1 - AKEY Lift Out Key	44 1/8"	41 7/8"
FFIG 6548	1 - UA 6548 Grate 1 - FC 6548 Fixed Flange Channel 1 - HS 2 Hair Strainer 1 - AKEY Lift Out Key	50 1/8″	47 7/8"
FFIG 6560	1 - UA 6560 Grate 1 - FC 6560 Fixed Flange Channel 1 - HS 2 Hair Strainer 1 - AKEY Lift Out Key	62 1/8"	59 7/8"

Finishes Satin Stainless Polished Stainless □ Lifetime Oil Rubbed Bronze Satin Bronze

Infinity Drain 145 Dixon Avnue Amityville, NY 11701 Phone: 516.767.6786 Fax: 516.740.3066 www.Infinity Drain.com



NOTE: Installer must verify all rough-in dimensions prior to installation and consult local and national codes. Conformity and compliance to local and national codes are the responsibility of the installer.

ID Infinity Drain

□ FFIG 65 CUSTOM

		Х		
	Y3		Y1	Y2
□ Satin Stainles: K: LENGTH: Ove	s Delished Stainless Prall Channel Dimension (inches	□ Oil Rubbed Bronze	□ Matte White □ Ma	itte Black 🛛 🗆 Satin Bronze
	an 60", multiple grates are supplied, unle	ss otherwise noted. Center of Outlet(s) to right edg	e: Y1 Y2	_ Y3
	NO per set-up. Turnaround is 7 business day:	, plus shipping. (Rush does not apply to sor	ne custom designs, please contact l	nfinity Drain for details)
Customer:			Job Name:	
Approved by:			Date:	



NOTE: Installer must verify all rough-in dimensions prior to installation and consult local and national codes. Conformity and compliance to local and national codes are the responsibility of the installer.