ID Infinity Drain



FCSTIF 65 Series

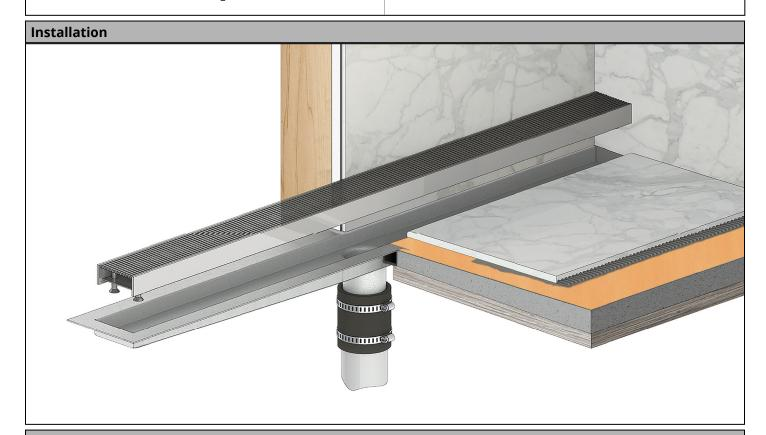
Fixed Flange with Schluter® KERDI

- FCSTIF 6524 24" Complete Kit
- FCSTIF 6532 32" Complete Kit
- FCSTIF 6536 36" Complete Kit
- FCSTIF 6542 42" Complete Kit
- FCSTIF 6548 48" Complete Kit
- FCSTIF 6560 60" Complete Kit

Features

- Channel provided with factory applied Schluter® KERDI
- KERDI bond to channel covered under Infinity Drain warranty
- 16 gauge, 304L stainless steel channel
- 16 gauge, 304L stainless steel tile insert frame
- Pre pitched channel
- Grate can be removed for cleaning

- NOT Site Sizable®
- Compatible with: liquid applied or fabric sheet membranes
- Flow rate 9 gpm per outlet
 - Flow rate measured at outlet only. Measurement does not account for water in channel or sheeting on shower floor.
 - Additional outlets can be added and combined into a larger waste line to increase flow rates



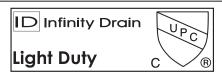
Care & Maintenance

FCSTIF 65 stainless steel linear drains are made of 304L stainless steel. This material is non-porous, hygienic, rust-free and extremely durable. Bar Keepers Friend® and Soft Scrub® are commonly available products that can be used to protect and clean your Satin Stainless drain cover. For stains that have been left for an excessive amount of time, stronger cleaning agents such as Steel Brite® may be needed. For Polished Stainless and other finishes we recommend a mild soap and a soft cloth for cleaning. DO NOT use any abrasive cleaners, scrub pads or allow household cleaning agents, such as bleach, to sit on the drain cover for a long period of time. Stainless steel does not rust. External factors, such as contamination from other highly ferrous metals, built up road salt, sea salt, or chlorine may have caused "surface" rust which can be removed using Barkeepers Friend®, Soft Scrub®, or Steel Brite® . Always follow the directions on the bottle. Follow proper maintenance procedures to prevent excessive surface rust. In areas of frequent exposure to salt, chlorine, and other chemical compounds, maintenance of the stainless grates should be performed at least 2-3 times per year.

Infinity Drain

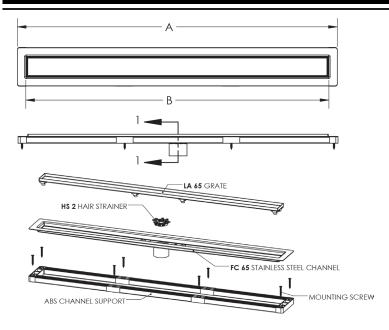
145 Dixon Avenue Amityville, NY 11701 Phone: 516.767.6786 Fax: 516.740.3066 www.infinitydrain.com

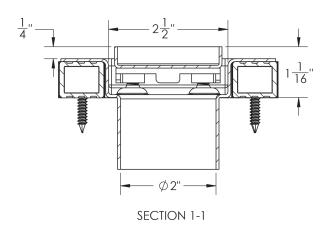




NOTE: Installer must verify all rough-in dimensions prior to installation and consult local and national codes. Conformity and compliance to local and national codes are the responsibility of the installer.

ID Infinity Drain






Model Number	Complete Kit Contents	A (Maximum Overall Length)	B (Maximum Grate Length)
FCSTIF 6524	1 - LA 6524 Tile Insert Frame 1 - FCS 6524 Channel with Schluter® KERDI 1 - HS 2 Hair Strainer 1 - AKEY Lift Out Key	26"	23 7/8"
FCSTIF 6532	1 - LA 6532 Tile Insert Frame 1 - FCS 6532 Channel with Schluter® KERDI 1 - HS 2 Hair Strainer 1 - AKEY Lift Out Key		31 7/8"
FCSTIF 6536	1 - LA 6536 Tile Insert Frame 1 - FCS 6536 Channel with Schluter® KERDI 1 - HS 2 Hair Strainer 1 - AKEY Lift Out Key	38"	35 7/8"
FCSTIF 6542	1 - LA 6542 Tile Insert Frame 1 - FCS 6542 Channel with Schluter® KERDI 1 - HS 2 Hair Strainer 1 - AKEY Lift Out Key		41 7/8"
FCSTIF 6548	1 - LA 6548 Tile Insert Frame 1 - FCS 6548 Channel with Schluter® KERDI 1 - HS 2 Hair Strainer 1 - AKEY Lift Out Key		47 7/8"
FCSTIF 6560	1 - LA 6560 Tile Insert Frame 1 - FCS 6560 Channel with Schluter® KERDI 1 - HS 2 Hair Strainer 1 - AKEY Lift Out Key	62"	59 7/8″

Stock Finishes				
□ Satin Stainless	□ Polished Stainless	□ Matte Black	□ Matte White	□ Satin Bronze

Infinity Drain 145 Dixon Avenue Amityville, NY 11701 Phone: 516.767.6786 Fax: 516.740.3066

www.infinitydrain.com

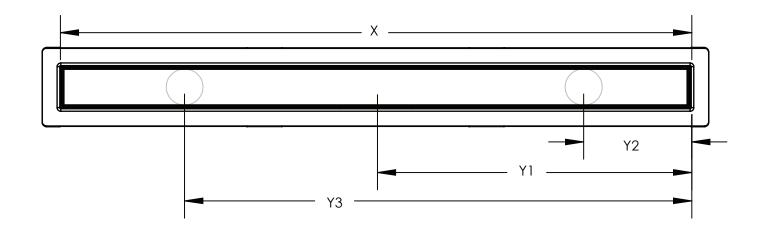




NOTE: Installer must verify all rough-in dimensions prior to installation and consult local and national codes. Conformity and compliance to local and national codes are the responsibility of the installer.



FCSTIF 65 CUSTOM

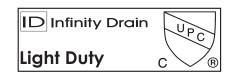


Custom Finishes					
□ Satin Stainless	□ Polished Stainless	□ Oil Rubbed Bronze	□ Matte Black	□ Matte White	□ Satin Bronze
NOTE: Custom color matching available upon request					

X: LENGTH: Overall Inside Length of Channel (inches): Desired finished dimension For lengths greater than 60", multiple grates are supplied, unless otherwise noted.		
Y: OUTLET LOCATION: # of outlets Cent	er of Outlet(s) to inside right edge: Y1 Y2 Y3	
RUSH: Yes NO Rush charge applied per set-up. Turnaround is 5 business days, plus sh *ABS Channel Support not provided with custom orders	ipping. (Rush does not apply to some custom designs, please contact Infinity Drain for details)	
Customer:	Job Name:	
Approved by:	Date:	

Infinity Drain 145 Dixon Avenue Amityville, NY 11701 Phone: 516.767.6786 Fax: 516.740.3066 www.infinitydrain.com





NOTE: Installer must verify all rough-in dimensions prior to installation and consult local and national codes. Conformity and compliance to local and national codes are the responsibility of the installer.