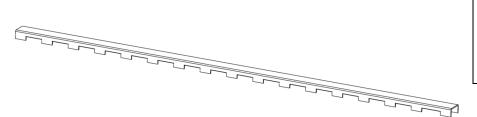
## CI 25 Specifications

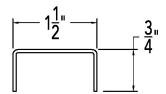
## CI 25:

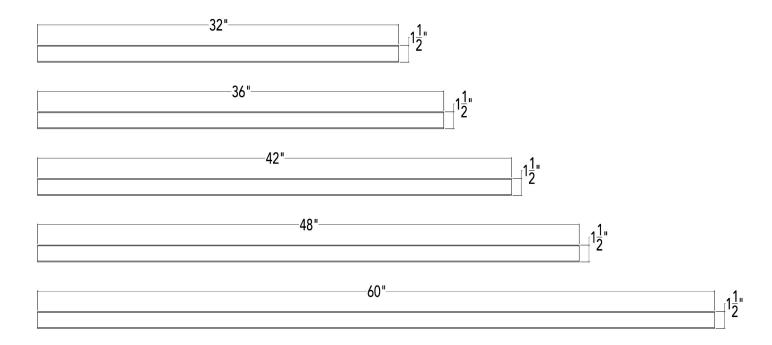
- Channel Insert for FF/FT 25 Series
- Waterproofing: Liquid membrane, Fabric sheet
- Custom sizes available

## Models (overall dimension):

- CI 2532: 32" L x 1/2" W x 3/4" H
- CI 2536: 36" L x 1/2" W x 3/4" H
- CI2542: 42" L x 1/2" W x 3/4" H
- CI 2548: 48" L x 1/2" W x 3/4" H
- CI 2560: 60" L x 1/2" W x 3/4" H







## Infinity Drain

145 Dixon Avenue Amityville, NY 11701 Phone: 516.767.6786 Fax: 516.740.3066 www.InfinityDrain.com



CANADA - CSA B 125.2 USA - ASME A112.18.2



**Note:** Installer must verify all rough-in dimensions prior to installation and consult local and national codes. Conformity and compliance to local and national codes are the responsibility of the installer.

Page 1 of 1