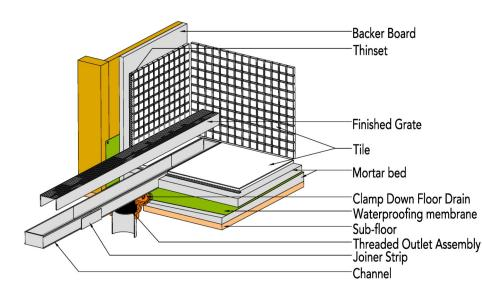
S-AS 99 Series

S-AS 99 | Site Sizeable

- Modify length and locate outlet on-site
- Indoor or outdoor use
- 316 Wedge Wire stainless steel grate
- Stainless Steel channel
- Works with 3" clamp down floor drain with 4" throat (strainer size)
- Uses Hot Mop, Lead Pan, PVC Vinyl Liner, Rubber Liner (Chloraloy™) Copper Pan or Fiberglass waterproofing
- Grate can be removed completely for cleaning
- Flow rate 21 GPM per outlet*
 *Flow rate measured at outlet only. Measurement does not account for water in channel or sheeting on shower floor.



Installation (S) Site Sizable



Infinity Drain

18 Secatoag Avenue Port Washington, NY 11050 Phone: 516.767.6786 Fax: 516.740.3066 www.InfinityDrain.com





Note: Installer must verify all rough-in dimensions prior to installation and consult local and national codes. Conformity and compliance to local and national codes are the responsibility of the installer.

Page 1 of 2

Dimension are subject to Manufacturers tolerance and change without notice. We can assume no responsibility for use of superseded or void data.



Complete Kits:

36" Complete Kit
48" Complete Kit
60" Complete Kit
72" Complete Kit
96" Complete Kit

Longer lengths for indoor or outdoor installations.

Components:

Compo	iieiii3.
SA 6536	36" Stainless Steel Grate
SA 6548	48" Stainless Steel Grate
SA 6560	60" Stainless Steel Grate
SC 6548	48" Stainless Open Ended Channel
SC 6596	96" Stainless Open Ended Channel
LC 6528	28" Stainless Closed Ended Channel
LC 6540	40" Stainless Closed Ended Channel
LC 6552	52" Stainless Closed Ended Channel
LC 6564	64" Stainless Closed Ended Channel
LC 6588	88" Stainless Closed Ended Channel
LF 99	8" Stainless Steel Outlet Section
GJS 65	Stainless Steel Joiner Strip
SE 65	Stainless Steel End Section
tnas	Threaded Nipple
Sikaflex	1a Construction Sealant
CDI 43	Cast Iron Drain Body

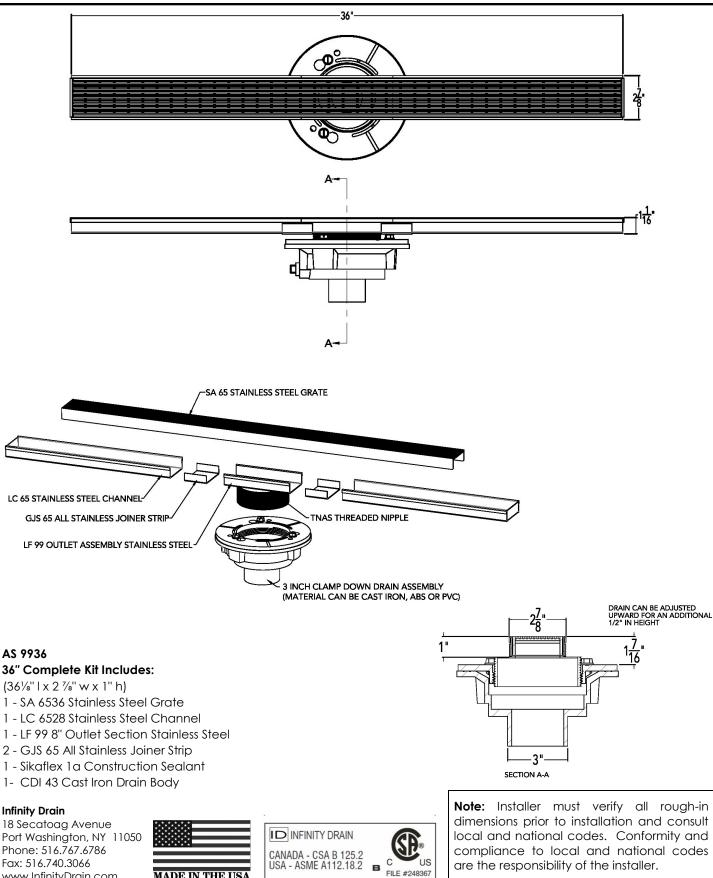
Additional Clamp Down Drains:

CDA 43 Clamp Down Drain ABS CDP 43 Clamp Down Drain PVC CDIT 43 Clamp Down Drain Cast Iron CDIC 43 Clamp Down Drain Cast Iron *Cast Iron Standard

Optional Components:

SLA 65 Stainless Steel 90° Angle Joiner UCP 4 Universal 4" Clamping Plate

S-AS 9936 Specifications



Page 2 of 2

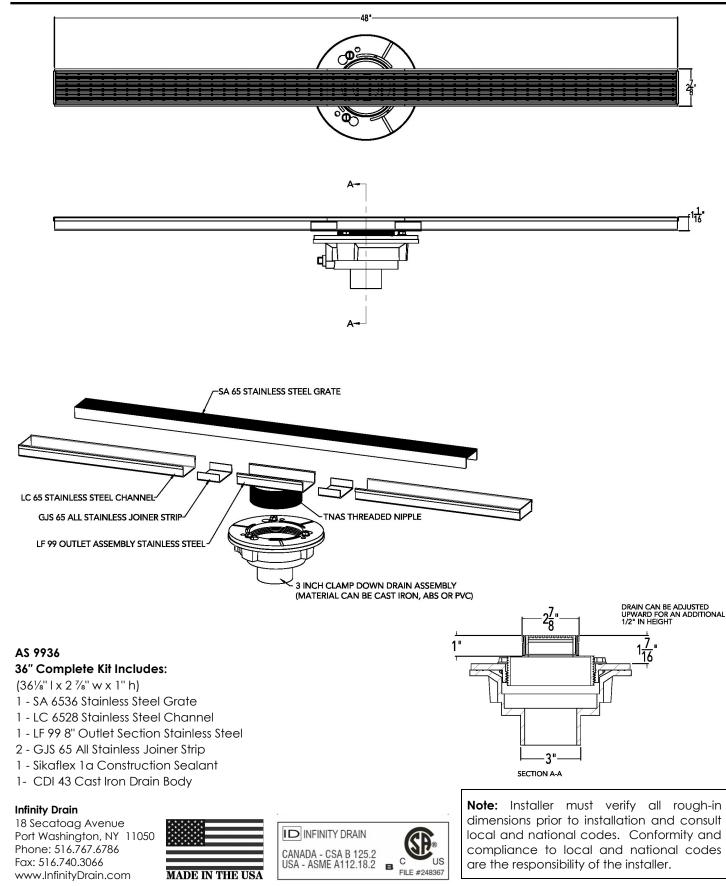
Dimension are subject to Manufacturers tolerance and change without notice. We can assume no responsibility for use of superseded or void data.

www.InfinityDrain.com

MADE IN THE USA

S-AS 9948 Specifications

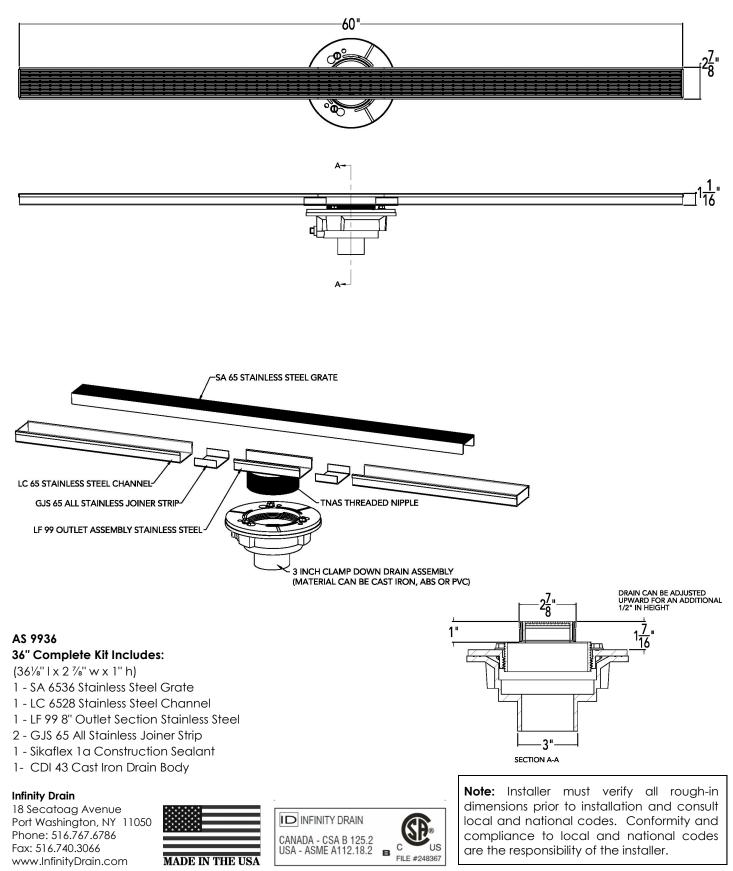
ID Infinity Drain



Page 2 of 2

Dimension are subject to Manufacturers tolerance and change without notice. We can assume no responsibility for use of superseded or void data.

S-AS 9960 Specifications

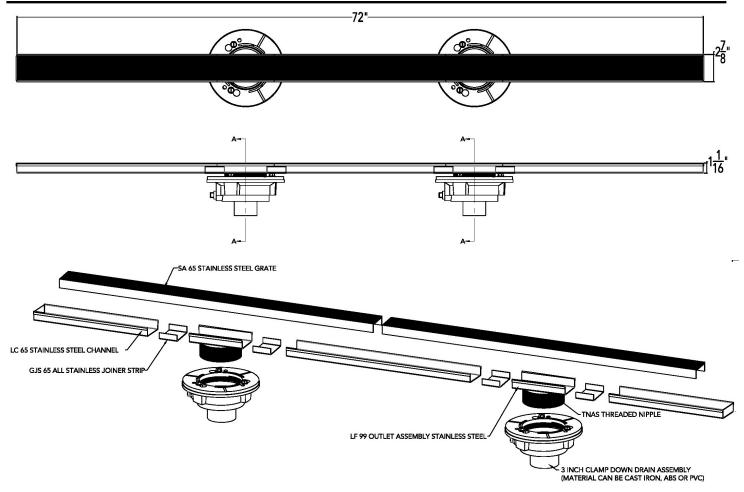


Page 2 of 2

Dimension are subject to Manufacturers tolerance and change without notice. We can assume no responsibility for use of superseded or void data.

S-AS 9972 Specifications

ID Infinity Drain



AS 9936 36" Complete Kit Includes:

(36¹/₈" | x 2 ⁷/₈" w x 1" h)

- 1 SA 6536 Stainless Steel Grate
- 1 LC 6528 Stainless Steel Channel
- 1 LF 99 8" Outlet Section Stainless Steel
- 2 GJS 65 All Stainless Joiner Strip
- 1 Sikaflex 1a Construction Sealant
- 1- CDI 43 Cast Iron Drain Body

Infinity Drain

18 Secatoag Avenue Port Washington, NY 11050 Phone: 516.767.6786 Fax: 516.740.3066 www.InfinityDrain.com





Note: Installer must verify all rough-in dimensions prior to installation and consult local and national codes. Conformity and compliance to local and national codes are the responsibility of the installer.

27"

3"

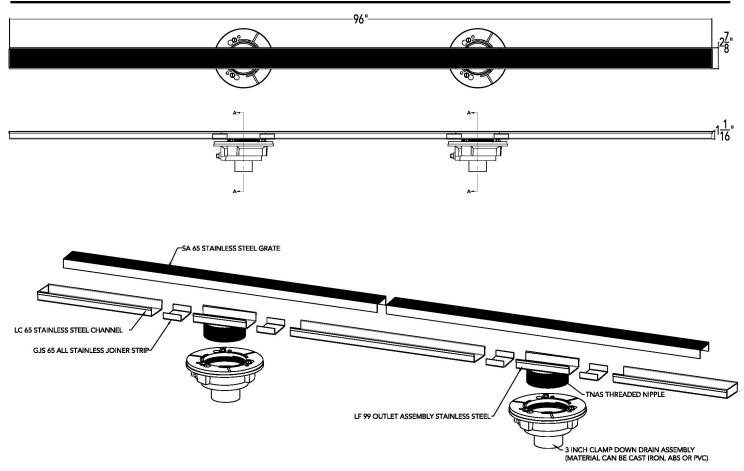
SECTION A-A

Page 2 of 2

Dimension are subject to Manufacturers tolerance and change without notice. We can assume no responsibility for use of superseded or void data.

DRAIN CAN BE ADJUSTED UPWARD FOR AN ADDITIONAL 1/2" IN HEIGHT

S-AS 9996 Specifications



AS 9936 36" Complete Kit Includes:

(36¹/₈" | x 2 ⁷/₈" w x 1" h)

- 1 SA 6536 Stainless Steel Grate
- 1 LC 6528 Stainless Steel Channel
- 1 LF 99 8" Outlet Section Stainless Steel
- 2 GJS 65 All Stainless Joiner Strip
- 1 Sikaflex 1a Construction Sealant
- 1- CDI 43 Cast Iron Drain Body

Infinity Drain

18 Secatoag Avenue Port Washington, NY 11050 Phone: 516.767.6786 Fax: 516.740.3066 www.InfinityDrain.com





Note: Installer must verify all rough-in dimensions prior to installation and consult local and national codes. Conformity and compliance to local and national codes are the responsibility of the installer.

27"

3"

SECTION A-A

Page 2 of 2

Dimension are subject to Manufacturers tolerance and change without notice. We can assume no responsibility for use of superseded or void data.

DRAIN CAN BE ADJUSTED UPWARD FOR AN ADDITIONAL 1/2" IN HEIGHT